LIGHTING

JANUARY 2024 LIGHTING CATALOG

TABLE LAMPS Pages 2 - 47

FLOOR LAMPS Pages 48 - 58

PENDANTS Pages 59 - 90

SCONCES Pages 91 - 130



ANDO TABLE LAMP - #90

Material: Aluminum | Low Iron Tempered Glass | Brass

Finishes Rectangular Tube: Bronze Brown or Black Powder Coat

Finishes Stems: Clear Low Iron Tempered Glass, Etched Low Iron Tempered Glass, Satin Brass with Clear Coat

Size A: 8" x 5" base 1.5" x 1.5" square tube with stems x 30" overall ht.

Size B: $8" \times 5"$ base 1.5" x 1.5" square tube with stems x 35" overall ht.

(custom heights quoted upon request)

(1 x 25 Watt T6 Tubular Incandescent or LED Bulb (LED Included) Maximum - E12 Socket - Dimmer on Cord)

LIGHTING



ANDO TABLE LAMP - #90

Material: Aluminum | Low Iron Tempered Glass | Brass

Finishes Rectangular Tube: Bronze Brown or Black Powder Coat

Finishes Stems: Clear Low Iron Tempered Glass, Etched Low Iron Tempered Glass, Satin Brass with Clear Coat

Size A: $8" \times 5"$ base 1.5" x 1.5" square tube with stems x 30" overall ht.

Size B: $8" \times 5"$ base 1.5" x 1.5" square tube with stems x 35" overall ht.

(custom heights quoted upon request)

(1 x 25 Watt T6 Tubular Incandescent or LED Bulb (LED Included) Maximum - E12 Socket - Dimmer on Cord)

LIGHTING



BLOQUE - #79A - SLIM STONES

(Calacatta White Marble stone shown)

Material: Aluminum Frame / 1" ht. Slim Calacatta Stones Finish Base Stones: Calacatta White Marble / Honed

Finishes Frame: Bronze Brown (shown) or Black Powder Coat

Size Rectangular Shade: 20" x 10" x 9"ht. w/Attached Top Diffuser Included

Size Base with Shade: 18" width x 6.5" depth x 11" ht. base with Shade 20" overall height

Translucent - Lining standard on all shades

Shade Materials: White or Natural Silk Pongee, White Linen, Black Silk Pongee

(Variations in the Natural Calacatta Stone are inherent aspects of this product – Materials will chip slightly in the naturally occurring hairline fractures of the stone and should not be interpreted as a defect)

LIGHTING



BLOQUE - #79A - SLIM STONES

(Blue Onyx Stone Shown)

Material: Aluminum Frame / 1" ht. Slim Blue Onyx Stones Finish Base Stones: Blue Onyx / Honed

Finishes Frame: Bronze Brown (shown) or Black Powder Coat

Size Rectangular Shade: 20" x 10" x 9"ht. w/Attached Top Diffuser Included

Size Base with Shade: 18" width x 6.5" depth x 11" ht. base with Shade 20" overall height

Translucent - Lining standard on all shades

Shade Materials: White or Natural Silk Pongee, White Linen, Black Silk Pongee

(Variations in the Natural Blue Onyx Stone are inherent aspects of this product – Materials will chip slightly in the naturally occurring hairline fractures of the stone and should not be interpreted as a defect)



BLOQUE - #79B - LARGE BLOCKS

(Calacatta White Marble stone shown)

Material: Aluminum Frame / 5" ht. Large Calacatta White Marble Blocks Finish Base Stones: Calacatta White Marble / Honed

Finishes Frame: Bronze Brown (shown) or Black Powder Coat

Size Rectangular Shade: 20" x 10" x 9" ht. w/Attached Top Diffuser Included

Size Base with Shade: 18" width x 6.5" depth x 11" ht. base with Shade 20" overall height

Translucent - Lining standard on all shades

Shade Materials: White or Natural Silk Pongee, White Linen, Black Silk Pongee

(Variations in the Natural Calacatta Stone are inherent aspects of this product – Materials will chip slightly in the naturally occurring hairline fractures of the stone and should not be interpreted as a defect)

O R E S T E S S U A R E Z

LIGHTING



CODA - #102

Table Lamp - 8" Base (Off White Walnut with Silver Leaf finish shown)

Material Base: Walnut / Silver Leaf / Gold Leaf

Finishes Base: Ebonized or Off White Walnut Finish U-Channel Band Detail: Silver Leaf or Gold Leaf

Size Base: 8" width x 8" depth x 4.75" ht. **Size Shade:** 9" front width x 7" side x 10.5" ht. with Top Diffuser Included. Total Height with Shade 15.5"

Shade Materials: White or Natural Silk Pongee, White Linen, Black Silk Pongee

Translucent - Lining standard on all shades

(1 x 60 Watt LED Bulb Maximum/Not Included – On/Off Switch on Black Fabric Cord)

O R E S T E S S U A R E Z

LIGHTING



CODA - #102

Table Lamp - 8" Base (Off White Walnut with Gold Leaf finish shown)

Material Base: Walnut / Silver Leaf / Gold Leaf

Finishes Base: Ebonized or Off White Walnut Finish U-Channel Band Detail: Silver Leaf or Gold Leaf

Size Base: 8" width x 8" depth x 4.75" ht. **Size Shade:** 9" front width x 7" side x 10.5" ht. with Top Diffuser Included. Total Height with Shade 15.5"

Shade Materials: White or Natural Silk Pongee, White Linen, Black Silk Pongee

Translucent - Lining standard on all shades

(1 x 60 Watt LED Bulb Maximum/Not Included – On/Off Switch on Black Fabric Cord)

LIGHTING



CODA - #102

Table Lamp - 8" Base (Ebonized Walnut with Silver Leaf finish shown)

Material Base: Walnut / Silver Leaf / Gold Leaf

Finishes Base: Ebonized or Off White Walnut Finish U-Channel Band Detail: Silver Leaf or Gold Leaf

Size Base: 8" width x 8" depth x 4.75" ht. **Size Shade:** 9" front width x 7" side x 10.5" ht. with Top Diffuser Included. Total Height with Shade 15.5"

Shade Materials: White or Natural Silk Pongee, White Linen, Black Silk Pongee

Translucent - Lining standard on all shades

(1 x 60 Watt LED Bulb Maximum/Not Included – On/Off Switch on Black Fabric Cord)

O R E S T E S S U A R E Z

LIGHTING



CODA - #102

Table Lamp - 11.5" Base (Ebonized Walnut with Silver Leaf finish shown)

Material Base: Walnut / Silver Leaf / Gold Leaf

Finishes Base: Ebonized or Off White Walnut Finish U-Channel Band Detail: Silver Leaf or Gold Leaf

Size Base: 11.5" front width x 8" depth x 4.75" ht. **Size Shade:** 12.5" front width x 7" side x 12" ht. with Top Diffuser Included. Total Height with Shade 17"

Shade Materials: White or Natural Silk Pongee, White Linen, Black Silk Pongee

Translucent - Lining standard on all shades

(1 x 75 Watt LED Bulb Maximum/Not Included – On/Off Switch on Black Fabric Cord)



CODA - #102

Material Base: Walnut / Silver Leaf / Gold Leaf

Finishes Base: Ebonized or Off White Walnut Finish U-Channel Band Detail: Silver Leaf or Gold Leaf

Shade Materials: White or Natural Silk Pongee, White Linen, Black Silk Pongee

Translucent - Lining standard on all shades

(Variations in all Finishes are inherent in this handmade product)

Table Lamp - 8" Base (Ebonized Walnut with Silver Leaf finish shown)

Size Base: 8" width x 8" depth x 4.75" ht. **Size Shade:** 9" front width x 7" side x 10.5" ht. with Top Diffuser Included. Total Height with Shade 15.5"

(1 x 60 Watt LED Bulb Maximum/Not Included – On/Off Switch on Black Fabric Cord)

Table Lamp - 11.5" Base (Ebonized Walnut with Silver Leaf finish shown)

Size Base: 11.5" front width x 8" depth x 4.75" ht. **Size Shade:** 12.5" front width x 7" side x 12" ht. with Top Diffuser Included. Total Height with Shade 17"

(1 x 75 Watt LED Bulb Maximum/Not Included – On/Off Switch on Black Fabric Cord)

LIGHTING



EIKO - #34

Material Finishes: White or Natural Silk Pongee, White Linen

Wood Base Finish: Ebonized Metal Rim Diffuser Finish: Black Powder Coat

Optional top metal rim diffuser available at upcharge

Size: 15" diameter x 28" ht.

(Variations in the Fabric Shades are inherent aspects of this product)

LIGHTING



HILLDALE - #25

(Shown A. 6" polished nickel metal base)

Material: Macassar Ebony Wood w/ Metal Top & Base

Finish Body: Macassar Ebony

Finishes A. 6" Metal Base: Polished Nickel or Bronze Brown Powder Coat Top Plate & 6" Base **Size A:** 6" dia. Metal base x 17" ht. – with shade add 12" or 14" to base height

SHADE OPTIONS (A, B or C shade recommended)
A. 14" top x 15" bottom x 12" height
B. 16" x 18" x 12" ht.
C. 18" x 19" x 14" ht.

Diffuser: Top or bottom with 4" hole at center available at upcharge

1/2" Opaque Self-Fold or 1/2" Brown Trim top & bottom available at upcharge
3" Opaque Band Inside Bottom available at upcharge Translucent - Lining standard on all shades
Shade Materials: White or Natural Silk Pongee, White Linen, Black Silk Pongee

(Variations in Macassar Veneer Veining/Color are inherent aspects of this product - each piece is different.)

O R E S T E S S U A R E Z

LIGHTING



HILLDALE - #25

(Shown A. 6" bronze brown metal base)

Material: Macassar Ebony Wood w/ Metal Top & Base

Finish Body: Macassar Ebony

Finishes A. 6" Metal Base: Polished Nickel or Bronze Brown Powder Coat Top Plate & 6" Base **Size A:** 6" dia. Metal base x 17" ht. – with shade add 12" or 14" to base height

SHADE OPTIONS (A, B or C shade recommended)
A. 14" top x 15" bottom x 12" height
B. 16" x 18" x 12" ht.
C. 18" x 19" x 14" ht.

Diffuser: Top or bottom with 4" hole at center available at upcharge

1/2" Opaque Self-Fold or 1/2" Brown Trim top & bottom available at upcharge
3" Opaque Band Inside Bottom available at upcharge Translucent - Lining standard on all shades
Shade Materials: White or Natural Silk Pongee,
White Linen, Black Silk Pongee

(Variations in Macassar Veneer Veining/Color are inherent aspects of this product - each piece is different.)

O R E S T E S S U A R E Z

LIGHTING



HILLDALE - #25

(Shown B. 9" black wood base)

Material: Macassar Ebony Wood w/ Metal Top & 9" Single Wood Base

Finish Body: Macassar Ebony

Finish B. 9" Base: Black Wood Base with Black Top Plate and Slim Riser (shown) **Size B:** 9" dia. Wood base x 18.5" ht. - with shade add 12" or 14" to base height

SHADE OPTIONS (A, B or C shade recommended)
A. 14" top x 15" bottom x 12" height
B. 16" x 18" x 12" ht.
C. 18" x 19" x 14" ht.

Diffuser: Top or bottom with 4" hole at center available at upcharge

1/2" Opaque Self-Fold or 1/2" Brown Trim top & bottom available at upcharge
3" Opaque Band Inside Bottom available at upcharge Translucent - Lining standard on all shades
Shade Materials: White or Natural Silk Pongee, White Linen, Black Silk Pongee

(Variations in Macassar Veneer Veining/Color are inherent aspects of this product - each piece is different.)



LAGO - #38L - QUARTZ

(Black Silk Pongee Shade with Quartz Crystal Stone shown)

Material: Walnut Wood Base with 3 Stone options

Finish Wood Base: Ebonized Black or Off White w/1" Thick Stone

Finish Riser: Satin Brass, Bronze Brown, Black Powder Coat, Satin or Polished Stainless Steel

Metal Edge Stone Trim: Black or Bronze Brown, Satin Brass or Antique Satin Brass with Clear Coat

Stone Options: Polished Quartz Crystal (white crystal color) Honed Carrara Marble Honed Onyx Stone (parchment color)

Size Base w/Stone & Shade: 16" width x 1" thick stone x 7" depth base x 18" ht. with Shade

Size Rectangular Shade: 20" x 10" x 9" ht. with Top Diffuser included

(Quartz Crystal, Carrara Marble & Onyx Stones Vary In Color And Texture - Quartz/Onyx may contain bronze hues as part of the natural veins, may chip slightly in the naturally occurring hairline fractures and should not be interpreted as a defect.)

Shade Materials: White Linen, White Silk Pongee, Black Silk Pongee Translucent - Lining standard on all shades

LIGHTING



LAGO - #38L - QUARTZ

(White Linen Shade, Off White Base with Quartz Crystal Stone shown)

Material: Walnut Wood Base with 3 Stone options

Finish Wood Base: Ebonized Black or Off White w/1" Thick Stone

Finish Riser: Satin Brass, Bronze Brown, Black Powder Coat, Satin or Polished Stainless Steel

Metal Edge Stone Trim: Black or Bronze Brown, Satin Brass or Antique Satin Brass with Clear Coat


Stone Options: Polished Quartz Crystal (white crystal color) Honed Carrara Marble Honed Onyx Stone (parchment color)

Size Base w/Stone & Shade: 16" width x 1" thick stone x 7" depth base x 18" ht. with Shade

Size Rectangular Shade: 20" x 10" x 9" ht. with Top Diffuser included

(Quartz Crystal, Carrara Marble & Onyx Stones Vary In Color And Texture - Quartz/Onyx may contain bronze hues as part of the natural veins, may chip slightly in the naturally occurring hairline fractures and should not be interpreted as a defect.)

Shade Materials: White Linen, White Silk Pongee, Black Silk Pongee Translucent - Lining standard on all shades



LAGO - #38L - MARBLE

(White Linen Shade with Honed Carrara Marble shown)

Material: Walnut Wood Base with 3 Stone options

Finish Wood Base: Ebonized Black or Off White w/1" Thick Stone Finish Riser: Satin Brass, Bronze Brown, Black Powder Coat, Satin or Polished Stainless Steel

Metal Edge Stone Trim: Black or Bronze Brown, Satin Brass or Antique Satin Brass with Clear Coat

Stone Options:

Polished Quartz Crystal (white crystal color) Honed Carrara Marble Honed Onyx Stone (parchment color)

Size Base w/Stone & Shade: 16" width x 1" thick stone x 7" depth base x 18" ht. with Shade

Size Rectangular Shade: 20" x 10" x 9" ht. with Top Diffuser included

(Quartz Crystal, Carrara Marble & Onyx Stones Vary In Color And Texture - Quartz/Onyx may contain bronze hues as part of the natural veins, may chip slightly in the naturally occurring hairline fractures and should not be interpreted as a defect.)

Shade Materials: White Linen, White Silk Pongee, Black Silk Pongee Translucent - Lining standard on all shades

LIGHTING



LAGO - #38L - ONYX

(White Silk Pongee Shade with Onyx Stone shown)

Material: Walnut Wood Base with 3 Stone options

Finish Wood Base: Ebonized Black or Off White w/1" Thick Stone Finish Riser: Satin Brass, Bronze Brown, Black

Powder Coat, Satin or Polished Stainless Steel

Metal Edge Stone Trim: Black or Bronze Brown, Satin Brass or Antique Satin Brass with Clear Coat


Stone Options: Polished Quartz Crystal (white crystal color) Honed Carrara Marble Honed Onyx Stone (parchment color)

Size Base w/Stone & Shade: 16" width x 1" thick stone x 7" depth base x 18" ht. with Shade

Size Rectangular Shade: 20" x 10" x 9" ht. with Top Diffuser included

(Quartz Crystal, Carrara Marble & Onyx Stones Vary In Color And Texture - Quartz/Onyx may contain bronze hues as part of the natural veins, may chip slightly in the naturally occurring hairline fractures and should not be interpreted as a defect.)

Shade Materials: White Linen, White Silk Pongee, Black Silk Pongee Translucent - Lining standard on all shades



LAGO - #38L - ONYX

(Black Silk Pongee Shade with Onyx Stone shown)

Material: Walnut Wood Base with 3 Stone options

Finish Wood Base: Ebonized Black or Off White w/1" Thick Stone Finish Riser: Satin Brass, Bronze Brown, Black

Powder Coat, Satin or Polished Stainless Steel

Metal Edge Stone Trim: Black or Bronze Brown, Satin Brass or Antique Satin Brass with Clear Coat

Stone Options: Polished Quartz Crystal (white crystal color) Honed Carrara Marble

Honed Onyx Stone (parchment color)

Size Base w/Stone & Shade: 16" width x 1" thick stone x 7" depth base x 18" ht. with Shade

Size Rectangular Shade: 20" x 10" x 9" ht. with Top Diffuser included

(Quartz Crystal, Carrara Marble & Onyx Stones Vary In Color And Texture - Quartz/Onyx may contain bronze hues as part of the natural veins, may chip slightly in the naturally occurring hairline fractures and should not be interpreted as a defect.)

Shade Materials: White Linen, White Silk Pongee, Black Silk Pongee Translucent - Lining standard on all shades

O R E S T E S S U A R E Z





LAITON TABLE LAMP - #85

Material: Brass or Steel Finishes: Satin Brass with Clear Coat, Antique Satin Brass with Clear Coat, Satin Stainless Steel, Bronze Brown or Black Powder Coat

Specify Satin Brass: With or Without Clear Lacquer Coat (Brass will develop a Patina over time without clear coat)

Size Base: 12" width x 4" depth base x 16" ht. - with shade add 12" or 14" to base ht. (A, B or C shade recommended)

SHADE OPTIONS

A. 14" top x 15" bottom x 12" height
B. 16" x 18" x 12" ht.
C. 18" x 19" x 14" ht.
(Custom Shade 11"x11" square top x 15" round bottom x 14" height)

Diffuser: Top or bottom with 4" hole at center available at upcharge Translucent - Lining standard on all shades Shade Materials: White or Natural Silk Pongee, White Linen, Black Silk Pongee

LIGHTING



LAITON TABLE LAMP - #85

(Shown with custom square top / round bottom shade and Bronze Brown finish)

Material: Brass or Steel

Finishes: Satin Brass with Clear Coat, Antique Satin Brass with Clear Coat, Satin Stainless Steel, Bronze Brown or Black Powder Coat

Specify Satin Brass: With or Without Clear Lacquer Coat (Brass will develop a Patina over time without clear coat)

Size Base: 12" width x 4" depth base x 16" ht. - with shade add 12" or 14" to base ht. (A, B or C shade recommended)

SHADE OPTIONS

A. 14" top x 15" bottom x 12" height
B. 16" x 18" x 12" ht.
C. 18" x 19" x 14" ht.
(Custom Shade 11"x11" square top x 15" round bottom x 14" height)

Diffuser: Top or bottom with 4" hole at center available at upcharge

Translucent - Lining standard on all shades **Shade Materials:** White or Natural Silk Pongee, White Linen, Black Silk Pongee



LAITON TABLE LAMP - #85

(Shown with standard round shade and Bronze Brown finish)

Material: Brass or Steel

Finishes: Satin Brass with Clear Coat, Antique Satin Brass with Clear Coat, Satin Stainless Steel, Bronze Brown or Black Powder Coat

Specify Satin Brass: With or Without Clear Lacquer Coat (Brass will develop a Patina over time without clear coat)

Size Base: 12" width x 4" depth base x 16" ht. - with shade add 12" or 14" to base ht. (A, B or C shade recommended)

SHADE OPTIONS

A. 14" top x 15" bottom x 12" height
B. 16" x 18" x 12" ht.
C. 18" x 19" x 14" ht.
(Custom Shade 11"x11" square top x 15" round bottom x 14" height)

Diffuser: Top or bottom with 4" hole at center available at upcharge

Translucent - Lining standard on all shades Shade Materials: White or Natural Silk Pongee, White Linen, Black Silk Pongee

LIGHTING



LAITON TABLE LAMP - #85

(Shown with custom square top / round bottom shade and Antique Satin Brass finish)

Material: Brass or Steel

Finishes: Satin Brass with Clear Coat, Antique Satin Brass with Clear Coat, Satin Stainless Steel, Bronze Brown or Black Powder Coat

Specify Satin Brass: With or Without Clear Lacquer Coat (Brass will develop a Patina over time without clear coat)

Size Base: 12" width x 4" depth base x 16" ht. - with shade add 12" or 14" to base ht. (A, B or C shade recommended)

SHADE OPTIONS

A. 14" top x 15" bottom x 12" height
B. 16" x 18" x 12" ht.
C. 18" x 19" x 14" ht.
(Custom Shade 11"x11" square top x 15" round bottom x 14" height)

Diffuser: Top or bottom with 4" hole at center available at upcharge

Translucent - Lining standard on all shades **Shade Materials:** White or Natural Silk Pongee, White Linen, Black Silk Pongee



LAURENT - #701

Material: St Laurent Marble / Aluminum Top & Base Finish: Honed Marble with Bronze Brown Top and Base - Optional finishes quoted upon request

Size Base: 16" width x 6" depth x 13.5" ht. - with shade add 10" to base height

SHADE

G. Rectangular Soft Edge Tapered Shade 9/19" x 10/20" x 10" ht.

Diffuser: Top Diffuser with 6" rectangular hole at center available at upcharge

Translucent - Lining standard on all shades **Shade Materials:** White or Natural Silk Pongee, White Linen, Black Silk Pongee

(Variations in Marble Color and Veining are inherent aspects of this product)



LAURENT - #701

Material: St Laurent Marble / Aluminum Top & Base **Finish:** Honed Marble with Bronze Brown Top and Base - Optional finishes quoted upon request

Size Base: 16" width x 6" depth x 13.5" ht. - with shade add 10" to base height

SHADE

G. Rectangular Soft Edge Tapered Shade 9/19" x 10/20" x 10" ht.

Diffuser: Top Diffuser with 6" rectangular hole at center available at upcharge

Translucent - Lining standard on all shades **Shade Materials:** White or Natural Silk Pongee, White Linen, Black Silk Pongee

(Variations in Marble Color and Veining are inherent aspects of this product)

O R E S T E S S U A R E Z

LIGHTING



LUCID - #23

Material: Acrylic Base / Metal Stem Finish: Clear Acrylic Base with Bronze Brown Stem or Nickel Stem

Size: 9" dia. x 17" ht. - with shade add 12" or 14" to base height (A, B or C shade recommended)

SHADE OPTIONS A. 14" top x 15" bottom x 12" height B. 16" x 18" x 12" ht. C. 18" x 19" x 14" ht.

Diffuser: Top or bottom with 4" hole at center available at upcharge

1/2" Opaque Self-Fold or 1/2" Brown Trim top & bottom available at upcharge3" Opaque Band Inside Bottom available at upcharge

Translucent - Lining standard on all shades **Shade Materials:** White or Natural Silk Pongee, White Linen, Black Silk Pongee

LIGHTING



MAGDALEN - #2

Material: Cast Resin Finishes: Bronze or Off White Lacquer

Size: 20" dia. x 11.5"ht. - with shade add 16" to base height (D or E shade remommended)

SHADE OPTIONS D. 18" x 19" x 16" ht. E. 21" x 22" x 16" ht. (shown)

Diffuser: Top or bottom with 4" hole at center available at upcharge

1/2" Opaque Self-Fold or 1/2" Brown Trim top & bottom available at upcharge3" Opaque Band Inside Bottom available at upcharge

Translucent - Lining standard on all shades Shade Materials: White Silk Pongee, White Linen, Black Silk Pongee

LIGHTING



MAGDALEN - #2

Material: Cast Resin Finishes: Bronze or Off White Lacquer

Size: 20" dia. x 11.5"ht. - with shade add 16" to base height (D or E shade remommended)

SHADE OPTIONS D. 18" x 19" x 16" ht. (shown) E. 21" x 22" x 16" ht.

Diffuser: Top or bottom with 4" hole at center available at upcharge

1/2" Opaque Self-Fold or 1/2" Brown Trim top & bottom available at upcharge3" Opaque Band Inside Bottom available at upcharge

Translucent - Lining standard on all shades Shade Materials: White Silk Pongee, White Linen, Black Silk Pongee



MARX TABLE LAMP - #44

Material: Metal, Fabric Shade

Finish Frame: Black, Bronze Brown or White Powder Coat

Shown: White Silk Fabric Shade with Metal Accent

Rectangular Shade can also be specified in any of the available fabric shade materials with or without Metal Accent

Size with Shade: 24" height, Shade size: 20" x 10" x 9" ht.

SHADE OPTIONS Translucent - Lining standard on all shades

Shade Materials: White or Natural Silk Pongee, White Linen, Black Silk Pongee

LIGHTING



ONYX- #22

Material: Onyx Stone - Honed / Walnut Wood Base Finish Base: Walnut Brown Finish Rings: Bronze Brown

Size: 9" dia. x 20.5" ht. with shade add 12" or 14" to base height (A, B or C shade recommended)

(Variations in the Onyx Stone Veining and slightly irregular verticality of the post are inherent aspects of this hand produced product)

(Onyx will chip slightly in the naturally occurring hairline fractures of the stone and should not be interpreted as a defect)

SHADE OPTIONS

A. 14" top x 15" bottom x 12" height
B. 16" x 18" x 12" ht.
C. 18" x 19" x 14" ht.

Diffuser: Top or bottom with 4" hole at center available at upcharge 1/2" Opaque Self-Fold or 1/2" Brown Trim top & bottom available at upcharge

3" Opaque Band Inside Bottom available at upcharge

Translucent - Lining standard on all shades **Shade Materials:** White or Natural Silk Pongee, White Linen, Black Silk Pongee

LIGHTING



PETRON - #19 TABLE LAMP W/ SHADE

Material: Walnut Wood w/Metal Saucer Diffuser @ Shade Bottom

Finish Wood Base: Ebonized Black or Off White Walnut

Finish Shade Bottom Metal Saucer Diffuser: Black Powder Coat or Satin Brass Diffuser w/Clear Coat

Size base with shade: 16" diameter x 24" ht. with shade

Shade Size: 14" top x 15" bottom x 14" ht. (shade included in base height)

Shade Materials: White Linen, White Silk Pongee, Black Silk Pongee

Transluscent - Lining standard on all shades

(1 x 100 Watt Bulb Maximum - Dimmer on Cord)

LIGHTING



PETRON - #19 TABLE LAMP W/ SHADE

Material: Walnut Wood w/Metal Saucer Diffuser @ Shade Bottom

Finish Wood Base: Ebonized Black or Off White Walnut

Finish Shade Bottom Metal Saucer Diffuser: Black Powder Coat or Satin Brass Diffuser w/Clear Coat

Size base with shade: 16" diameter x 24" ht. with shade

Shade Size: 14" top x 15" bottom x 14" ht. (shade included in base height)

Shade Materials: White Linen, White Silk Pongee, Black Silk Pongee

Transluscent - Lining standard on all shades

(1 x 100 Watt Bulb Maximum - Dimmer on Cord)

LIGHTING



PETRON - #19 TABLE LAMP W/ SHADE

Material: Walnut Wood w/Metal Saucer Diffuser @ Shade Bottom

Finish Wood Base: Ebonized Black or Off White Walnut

Finish Shade Bottom Metal Saucer Diffuser: Black Powder Coat or Satin Brass Diffuser w/Clear Coat

Size base with shade: 16" diameter x 24" ht. with shade

Shade Size: 14" top x 15" bottom x 14" ht. (shade included in base height)

Shade Materials: White Linen, White Silk Pongee, Black Silk Pongee

Transluscent - Lining standard on all shades

(1 x 100 Watt Bulb Maximum - Dimmer on Cord)

LIGHTING



PETRON - #19 TABLE LAMP W/ SHADE

Material: Walnut Wood w/Metal Saucer Diffuser @ Shade Bottom

Finish Wood Base: Ebonized Black or Off White Walnut

Finish Shade Bottom Metal Saucer Diffuser: Black Powder Coat or Satin Brass Diffuser w/Clear Coat

Size base with shade: 16" diameter x 24" ht. with shade

Shade Size: 14" top x 15" bottom x 14" ht. (shade included in base height)

Shade Materials: White Linen, White Silk Pongee, Black Silk Pongee

Transluscent - Lining standard on all shades

(1 x 100 Watt Bulb Maximum - Dimmer on Cord)

LIGHTING



PETRON - #19TT TALLER TABLE LAMP W/ SHADE

Material: Walnut Wood w/Metal Saucer Diffuser @ Shade Bottom

Finish Wood Base: Ebonized Black or Off White Walnut

Finish Shade Bottom Metal Saucer Diffuser: Black Powder Coat or Satin Brass Diffuser w/Clear Coat Finish Metal Base Plate 9" diameter: Black Powder Coat (no other finish available)

Size base with shade: 16" diameter x 32" ht. with shade

Shade Size: 14" top x 15" bottom x 14" ht. (shade included in base height)

Shade Materials: White Linen, White Silk Pongee, Black Silk Pongee Transluscent - Lining standard on all shades

(1 x 100 Watt Bulb Maximum - Dimmer on Cord)

LIGHTING



PETRON - #19TT TALLER TABLE LAMP W/ SHADE

Material: Walnut Wood w/Metal Saucer Diffuser @ Shade Bottom

Finish Wood Base: Ebonized Black or Off White Walnut

Finish Shade Bottom Metal Saucer Diffuser: Black Powder Coat or Satin Brass Diffuser w/Clear Coat Finish Metal Base Plate 9" diameter: Black Powder Coat (no other finish available)

Size base with shade: 16" diameter x 32" ht. with shade

Shade Size: 14" top x 15" bottom x 14" ht. (shade included in base height)

Shade Materials: White Linen, White Silk Pongee, Black Silk Pongee **Transluscent** - Lining standard on all shades

(1 x 100 Watt Bulb Maximum - Dimmer on Cord)



PONTE - #104

(Satin Brass with Clear Coat finish shown)

Material Frame: Brass or Stainless Steel

Finishes Frame: Satin Brass with Clear Coat, Antique Satin Brass with Clear Coat, Satin Stainless Steel; Black, White or Bronze Brown Powder Coat

Size Frame: 15.5" width top x 18.5" width bottom x 3" depth frame x 17" ht. with Shade

Size Shade: 14" diameter x 4" ht. (hangs inside frame) with Top Diffuser Included

Shade Materials: White or Natural Silk Pongee, White Linen, Black Silk Pongee

Translucent Lining Standard on all shades

(2 x 60 Watt E26 LED Bulb Maximum / Included) On/Off Switch on Black Fabric, Silver Fabric or Red Fabric Cord)



PONTE - #104

(Black Powdercoat finish shown)

Material Frame: Brass or Stainless Steel

Finishes Frame: Satin Brass with Clear Coat, Antique Satin Brass with Clear Coat, Satin Stainless Steel; Black, White or Bronze Brown Powder Coat

Size Frame: 15.5" width top x 18.5" width bottom x 3" depth frame x 17" ht. with Shade

Size Shade: 14" diameter x 4" ht. (hangs inside frame) with Top Diffuser Included

Shade Materials: White or Natural Silk Pongee, White Linen, Black Silk Pongee

Translucent Lining Standard on all shades

(2 x 60 Watt E26 LED Bulb Maximum / Included) On/Off Switch on Black Fabric, Silver Fabric or Red Fabric Cord)



PONTE - #104

(Antique Satin Brass with Clear Coat finish shown)

Material Frame: Brass or Stainless Steel

Finishes Frame: Satin Brass with Clear Coat, Antique Satin Brass with Clear Coat, Satin Stainless Steel; Black, White or Bronze Brown Powder Coat

Size Frame: 15.5" width top x 18.5" width bottom x 3" depth frame x 17" ht. with Shade

Size Shade: 14" diameter x 4" ht. (hangs inside frame) with Top Diffuser Included

Shade Materials: White or Natural Silk Pongee, White Linen, Black Silk Pongee

Translucent Lining Standard on all shades

(2 x 60 Watt E26 LED Bulb Maximum / Included) On/Off Switch on Black Fabric, Silver Fabric or Red Fabric Cord)



PONTE - #104

(Antique Satin Brass with Clear Coat finish shown)

Material Frame: Brass or Stainless Steel

Finishes Frame: Satin Brass with Clear Coat, Antique Satin Brass with Clear Coat, Satin Stainless Steel; Black, White or Bronze Brown Powder Coat

Size Frame: 15.5" width top x 18.5" width bottom x 3" depth frame x 17" ht. with Shade

Size Shade: 14" diameter x 4" ht. (hangs inside frame) with Top Diffuser Included

Shade Materials: White or Natural Silk Pongee, White Linen, Black Silk Pongee

Translucent Lining Standard on all shades

(2 x 60 Watt E26 LED Bulb Maximum / Included) On/Off Switch on Black Fabric, Silver Fabric or Red Fabric Cord)

LIGHTING



PONTE - #104

(Antique Satin Brass with Clear Coat finish shown)

Material Frame: Brass or Stainless Steel

Finishes Frame: Satin Brass with Clear Coat, Antique Satin Brass with Clear Coat, Satin Stainless Steel; Black, White or Bronze Brown Powder Coat

Size Frame: 15.5" width top x 18.5" width bottom x 3" depth frame x 17" ht. with Shade

Size Shade: 14" diameter x 4" ht. (hangs inside frame) with Top Diffuser Included

Shade Materials: White or Natural Silk Pongee, White Linen, Black Silk Pongee

Translucent Lining Standard on all shades

(2 x 60 Watt E26 LED Bulb Maximum / Included) On/Off Switch on Black Fabric, Silver Fabric or Red Fabric Cord)



SKALA - #78

(Satin Brass with Clear Coat finish shown)

Material: Aluminum, Brass or Stainless Steel

Finishes: Satin Brass with Clear Coat, Antique Satin Brass with Clear Coat, Satin Stainless Steel, Black, Bronze Brown or White Powder Coat

Size Base: 21" width x 3" depth x 16.5" ht. - with shade add 8" to base height (overall height 24.5") SPECIFY BASE: With or Without Tube Wire Cover

(Rectangular Shade with Offset Fitter and Top Diffuser included size: 20"width x 10"depth x 8"ht.)

White Linen Shade shown

Translucent - Lining standard on all shades **Shade Materials:** White or Natural Silk Pongee, White Linen, Black Silk Pongee

(1 x 100 Watt Bulb Maximum)

*On/Off Switch on Socket with Twisted Bronze Fabric Cord *On/Off Switch on Cord with Black Fabric, Silver Fabric or Red Fabric Cord

*Dimmer on Plastic Cord with Black or Clear Silver Plastic Cord Only



SKALA - #78

(Satin Brass with Clear Coat finish shown)

Material: Aluminum, Brass or Stainless Steel

Finishes: Satin Brass with Clear Coat, Antique Satin Brass with Clear Coat, Satin Stainless Steel, Black, Bronze Brown or White Powder Coat

Size Base: 21" width x 3" depth x 16.5" ht. - with shade add 8" to base height (overall height 24.5") SPECIFY BASE: With or Without Tube Wire Cover

(Rectangular Shade with Offset Fitter and Top Diffuser included size: 20"width x 10"depth x 8"ht.)

Black Silk Pongee Shade shown

Translucent - Lining standard on all shades **Shade Materials:** White or Natural Silk Pongee, White Linen, Black Silk Pongee

(1 x 100 Watt Bulb Maximum)

*On/Off Switch on Socket with Twisted Bronze Fabric Cord *On/Off Switch on Cord with Black Fabric, Silver Fabric or Red Fabric Cord

*Dimmer on Plastic Cord with Black or Clear Silver Plastic Cord Only



SKALA - #78

(Satin stainless steel finish shown with tube wire cover)

Material: Aluminum, Brass or Stainless Steel

Finishes: Satin Brass with Clear Coat, Antique Satin Brass with Clear Coat, Satin Stainless Steel, Black, Bronze Brown or White Powder Coat

Size Base: 21" width x 3" depth x 16.5" ht. - with shade add 8" to base height (overall height 24.5") SPECIFY BASE: With or Without Tube Wire Cover

(Rectangular Shade with Offset Fitter and Top Diffuser included size: 20"width x 10"depth x 8"ht.)

White Linen Shade shown

Translucent - Lining standard on all shades **Shade Materials:** White or Natural Silk Pongee, White Linen, Black Silk Pongee

(1 x 100 Watt Bulb Maximum)

*On/Off Switch on Socket with Twisted Bronze Fabric Cord *On/Off Switch on Cord with Black Fabric, Silver Fabric or Red Fabric Cord

*Dimmer on Plastic Cord with Black or Clear Silver Plastic Cord Only



TRAVERTINE SLAB - #70

Material: Travertine Slab / Aluminum Top & Base **Finish:** Acid Treated Travertine Solid Slab with Dark Bronze Brown Top and Base Optional finishes quoted upon request

Size Base: 16" width x 6" depth x 13.5" ht. - with shade add 10" to base height

SHADE

G. Rectangular Soft Edge Tapered Shade 9/19" x 10/20" x 10" ht.

Diffuser: Top Diffuser with 6" rectangular hole at center available at upcharge

Translucent - Lining standard on all shades Shade Materials: White or Natural Silk Pongee, White Linen, Black Silk Pongee

(Variations in the Travertine finish are inherent aspects of this product)

(1 x 100 Watt Bulb Maximum / Dimmer on Cord)



TRAVERTINE SLAB - #70

Material: Travertine Slab / Aluminum Top & Base **Finish:** Acid Treated Travertine Solid Slab with Dark Bronze Brown Top and Base Optional finishes quoted upon request

Size Base: 16" width x 6" depth x 13.5" ht. - with shade add 10" to base height

SHADE

G. Rectangular Soft Edge Tapered Shade 9/19" x 10/20" x 10" ht.

Diffuser: Top Diffuser with 6" rectangular hole at center available at upcharge

Translucent - Lining standard on all shades **Shade Materials:** White or Natural Silk Pongee, White Linen, Black Silk Pongee

(Variations in the Travertine finish are inherent aspects of this product)

(1 x 100 Watt Bulb Maximum / Dimmer on Cord)

Side View





ANDO FLOOR LAMP - #90F

Material: Aluminum | Low Iron Tempered Glass | Brass

Finishes Rectangular Tube: Bronze Brown or Black Powder Coat

Finishes Stems: Clear Low Iron Tempered Glass, Etched Low Iron Tempered Glass, Satin Brass with Clear Coat

Size A: $12" \times 6"$ base $1.5" \times 1.5"$ square tube with stems x 57" overall ht.

Size B: $12" \times 6"$ base $1.5" \times 1.5"$ square tube with stems x 67" overall ht.

(custom heights quoted upon request)

(1 x 25 Watt T6 Tubular Incandescent or LED Bulb (LED Included) Maximum - E12 Socket - On/Off Switch on Cord)

LIGHTING



HILLDALE - #25 F FLOOR LAMP

Material: Macassar Ebony Wood w/Brown Bronze or Nickel Top & Base Finish Body: Macassar Ebony Finish Base: Nickel or Brown Bronze Top & Base

Size: 12" dia. @ base x 51" ht. - with shade add 12", 14" or 16" to base height (A, B, C or D shade recommended)

SHADE OPTIONS
A. 14" top x 15" bottom x 12" height
B. 16" x 18" x 12" ht.
C. 18" x 19" x 14" ht.
D. 18" x 19" x 16" ht.

Diffuser: Top or bottom with 4" hole at center available at upcharge

1/2" Opaque Self-Fold or 1/2" Brown Trim top & bottom available at upcharge3" Opaque Band Inside Bottom available at upcharge

Translucent - Lining standard on all shades Shade Materials: White or Natural Silk Pongee, White Linen, Black Silk Pongee

(Variations in Macassar Veneer Veining/Color are inherent aspects of this product - each piece is different.)

(1 x 100 Watt Bulb / On/Off Switch on Cord)

LIGHTING



LOTUS FLOOR LAMP - #107F

(Black Satin Brass Petals with Black Base shown)

Material: Steel Base, Aluminum Post, Brass or Stainless Steel Petals

Finishes Base/Post: Black, Bronze Brown or White Powder Coat

Finishes Petals: Satin Brass with Clear Coat, Antique Satin Brass with Clear Coat, Satin Stainless Steel; Black, White or Bronze Brown Powder Coat

Color Combinations Petals with Satin Brass Inside Finish: Black Antique Outside/Brass Inside with Clear Coat, Light Antique Satin Brass Outside/Brass Inside with Clear Coat, Dark Antique Satin Brass Outside/Brass Inside with Clear Coat

Size Base: 12" x 6" x 61" height including Petals **Size Petals:** 9" width x 15" height x 6" depth

(Variations in all Finishes are inherent in this handmade product)

LIGHTING



LOTUS FLOOR LAMP - #107F

(Satin Brass Petals with Black Base shown)

Material: Steel Base, Aluminum Post, Brass or Stainless Steel Petals

Finishes Base/Post: Black, Bronze Brown or White Powder Coat

Finishes Petals: Satin Brass with Clear Coat, Antique Satin Brass with Clear Coat, Satin Stainless Steel; Black, White or Bronze Brown Powder Coat

Color Combinations Petals with Satin Brass Inside Finish: Black Antique Outside/Brass Inside with Clear Coat, Light Antique Satin Brass Outside/Brass Inside with Clear Coat, Dark Antique Satin Brass Outside/Brass Inside with Clear Coat

Size Base: 12" x 6" x 61" height including Petals **Size Petals:** 9" width x 15" height x 6" depth

(Variations in all Finishes are inherent in this handmade product)

O R E S T E S S U A R E Z LIGHTING



LOTUS FLOOR LAMP - #107F

(White Powder Coat Petals with Bronze Brown Base shown)

Material: Steel Base, Aluminum Post, Brass or Stainless Steel Petals

Finishes Base/Post: Black, Bronze Brown or White Powder Coat

Finishes Petals: Satin Brass with Clear Coat, Antique Satin Brass with Clear Coat, Satin Stainless Steel; Black, White or Bronze Brown Powder Coat

Color Combinations Petals with Satin Brass Inside Finish: Black Antique Outside/Brass Inside with Clear Coat, Light Antique Satin Brass Outside/Brass Inside with Clear Coat, Dark Antique Satin Brass Outside/Brass Inside with Clear Coat

Size Base: 12" x 6" x 61" height including Petals **Size Petals:** 9" width x 15" height x 6" depth

(Variations in all Finishes are inherent in this handmade product)

LIGHTING



LOTUS FLOOR LAMP - #107F

(White Powder Coat Petals with Black Base shown)

Material: Steel Base, Aluminum Post, Brass or Stainless Steel Petals

Finishes Base/Post: Black, Bronze Brown or White Powder Coat

Finishes Petals: Satin Brass with Clear Coat, Antique Satin Brass with Clear Coat, Satin Stainless Steel; Black, White or Bronze Brown Powder Coat

Color Combinations Petals with Satin Brass Inside Finish: Black Antique Outside/Brass Inside with Clear Coat, Light Antique Satin Brass Outside/Brass Inside with Clear Coat, Dark Antique Satin Brass Outside/Brass Inside with Clear Coat

Size Base: 12" x 6" x 61" height including Petals **Size Petals:** 9" width x 15" height x 6" depth

(Variations in all Finishes are inherent in this handmade product)

LIGHTING



LUCID - #23 F FLOOR LAMP

Material: Acrylic Base / Metal Stem Finish: Clear Acrylic Base with Bronze Brown Stem or Nickel Stem

Size: 10" dia. x 50" ht. - with shade add 12", 14" or 16" to base height (A, B, C or D shade recommended)

SHADE OPTIONS A. 14" top x 15" bottom x 12" height B. 16" x 18" x 12" ht. C. 18" x 19" x 14" ht. D. 18" x 19" x 16" ht.

Diffuser: Top or bottom with 4" hole at center available at upcharge

1/2" Opaque Self-Fold or 1/2" Brown Trim top & bottom available at upcharge3" Opaque Band Inside Bottom available at upcharge

Translucent - Lining standard on all shades Shade Materials: White or Natural Silk Pongee, White Linen, Black Silk Pongee

(1 x 100 Watt Bulb / On/Off Switch on Cord)

LIGHTING



ONYX - #22F FLOOR LAMP

Material: Onyx Stone - Honed / Walnut Wood Base Finish Base: Walnut Brown Finish Rings: Bronze Brown

Size: 12" dia. x 50" ht. with shade add 12", 14" or 16" to base height (A, B, C or D shade recommended)

(Variations in the Onyx Stone Veining and slightly irregular verticality of the post are inherent aspects of this hand produced product)

(Onyx will chip slightly in the naturally occurring hairline fractures of the stone and should not be interpreted as a defect)

SHADE OPTIONS

A. 14" top x 15" bottom x 12" height
B. 16" x 18" x 12" ht.
C. 18" x 19" x 14" ht.
D. 18" x 19" x 16" ht.

Diffuser: Top or bottom with 4" hole at center available at upcharge

1/2" Opaque Self-Fold or 1/2" Brown Trim top & bottom available at upcharge3" Opaque Band Inside Bottom available at upcharge

Translucent - Lining standard on all shades **Shade Materials:** White or Natural Silk Pongee, White Linen, Black Silk Pongee

(1 x 100 Watt Bulb / On/Off Switch on Cord)

LIGHTING



PETRON - #19 F FLOOR LAMP W/ SHADE

Material: Walnut Wood w/Metal Saucer Diffuser @ Shade Bottom

Finish Wood Base & Post: Ebonized Black or Off White Walnut

Finish Shade Bottom Metal Saucer Diffuser: Black Powder Coat or Satin Brass Diffuser w/Clear Coat Finish Metal Base Plate 13" diameter: Black Powder Coat (no other finish available)

Size base with shade: 16" diameter x 61" ht. with shade

Shade Size: 14" top x 15" bottom x 14" ht. (shade included in base height)

Shade Materials: White Linen, White Silk Pongee, Black Silk Pongee Transluscent - Lining standard on all shades

(1 x 100 Watt Bulb Maximum - On/Off Switch on Cord)

LIGHTING



PETRON - #19 F FLOOR LAMP W/ SHADE

Material: Walnut Wood w/Metal Saucer Diffuser @ Shade Bottom

Finish Wood Base & Post: Ebonized Black or Off White Walnut

Finish Shade Bottom Metal Saucer Diffuser: Black Powder Coat or Satin Brass Diffuser w/Clear Coat Finish Metal Base Plate 13" diameter: Black Powder Coat (no other finish available)

Size base with shade: 16" diameter x 61" ht. with shade

Shade Size: 14" top x 15" bottom x 14" ht. (shade included in base height)

Shade Materials: White Linen, White Silk Pongee, Black Silk Pongee Transluscent - Lining standard on all shades

(1 x 100 Watt Bulb Maximum - On/Off Switch on Cord)

LIGHTING



PONTE FLOOR LAMP - #104F

36" Height (Antique Satin Brass with Clear Coat finish shown)

Material Frame: Brass, Stainless Steel or Aluminum

Finishes Frame: Satin Brass with Clear Coat, Antique Satin Brass with Clear Coat, Satin Stainless Steel; Black, White or Bronze Brown Powder Coat

On/Off Switch on Black or Clear Silver Plastic Cord, Red Fabric Cord

Size Frame: 15.5" width top x 18.5" width bottom x 3" depth frame x 36" ht. with Shade **Cross Bar Size:** 14" width x 3" depth

Size Shade: 14" diameter x 4" ht. (hangs inside frame) Top Diffuser Included

Shade Materials: White or Natural Silk Pongee, White Linen, Black Silk Pongee

Translucent Lining Standard on all shades

(2 x 60 Watt E26 LED Bulb Maximum / Included)

LIGHTING



ANDO PENDANT SERIES - #90P

1 Single Pendant

Material: Aluminum | Low Iron Tempered Glass | Brass

Finish Rectangular Tube & Canopy: Bronze Brown Powder Coat Finish Wire: Black

Finishes Stems: Clear Low Iron Tempered Glass, Etched Low Iron Tempered Glass, Satin Brass with Clear Coat

Size Frame: 1.5" x 1.5" x 14" length

Size Single Canopy: 7" length x 5" width

Standard Overall Drop: 5' (Specify Drop, pricing for 5' drop or under standard Net)

LIGHTING



ANDO PENDANT SERIES - #90P

1 Single Pendant

Material: Aluminum | Low Iron Tempered Glass | Brass

Finish Rectangular Tube & Canopy: Bronze Brown Powder Coat Finish Wire: Black

Finishes Stems: Clear Low Iron Tempered Glass, Etched Low Iron Tempered Glass, Satin Brass with Clear Coat

Size Frame: 1.5" x 1.5" x 14" length

Size Single Canopy: 7" length x 5" width

Standard Overall Drop: 5' (Specify Drop, pricing for 5' drop or under standard Net)

LIGHTING



ANDO PENDANT SERIES - #90P

1 Single Pendant

Material: Aluminum | Low Iron Tempered Glass | Brass

Finish Rectangular Tube & Canopy: Bronze Brown Powder Coat Finish Wire: Black

Finishes Stems: Clear Low Iron Tempered Glass, Etched Low Iron Tempered Glass, Satin Brass with Clear Coat

Size Frame: 1.5" x 1.5" x 14" length

Size Single Canopy: 7" length x 5" width

Standard Overall Drop: 5' (Specify Drop, pricing for 5' drop or under standard Net)

LIGHTING



ANDO PENDANT SERIES - #90P

5 Quantity Pendant Array

Material: Aluminum | Low Iron Tempered Glass | Brass

Finish Rectangular Tube & Canopy: Bronze Brown Powder Coat Finish Wire: Black

Finishes Stems: Clear Low Iron Tempered Glass, Etched Low Iron Tempered Glass, Satin Brass with Clear Coat

Size Each Frame: 1.5" x 1.5" x 14" length

Size 5 Quantity Canopy: 18" length x 5" width

Standard Overall Drop: 5' (Specify Drop, pricing for 5' drop or under standard Net)

Specify if Pendant will be placed in a straight level line or at varying drops under 5'. (Wire Attachment Parts are included for adjustment on site – cut and wired by Electrician)

LIGHTING



ANDO PENDANT SERIES - #90P

8 Quantity Pendant Array

Material: Aluminum | Low Iron Tempered Glass | Brass

Finish Rectangular Tube & Canopy: Bronze Brown Powder Coat Finish Wire: Black

Finishes Stems: Clear Low Iron Tempered Glass, Etched Low Iron Tempered Glass, Satin Brass with Clear Coat

Size Each Frame: 1.5" x 1.5" x 14" length

Size 8 Quantity Canopy: 27" length x 5" width

Standard Overall Drop: 5' (Specify Drop, pricing for 5' drop or under standard Net)

Specify if Pendant will be placed in a straight level line or at varying drops under 5'. (Wire Attachment Parts are included for adjustment on site – cut and wired by Electrician)

LIGHTING



ANDO PENDANT SERIES - #90P

Custom Quantity Pendant Array

Material: Aluminum | Low Iron Tempered Glass | Brass

Finish Rectangular Tube & Canopy: Bronze Brown Powder Coat Finish Wire: Black

Finishes Stems: Clear Low Iron Tempered Glass, Etched Low Iron Tempered Glass, Satin Brass with Clear Coat

Size Each Frame: 1.5" x 1.5" x 14" length

Pendant Array can be specified in various quantities inline or varying drops. Specify frame quantities, configuration, drop and canopy size for custom quote

Canopy configurations: Square, Rectangular or Round

Standard Overall Drop: 5' (Specify Drop, pricing for 5' drop or under standard Net)

LIGHTING



ANDO PENDANT SERIES - #90P

Custom Quantity Pendant Array

Material: Aluminum | Low Iron Tempered Glass | Brass

Finish Rectangular Tube & Canopy: Bronze Brown Powder Coat Finish Wire: Black

Finishes Stems: Clear Low Iron Tempered Glass, Etched Low Iron Tempered Glass, Satin Brass with Clear Coat

Size Each Frame: 1.5" x 1.5" x 14" length

Pendant Array can be specified in various quantities inline or varying drops. Specify frame quantities, configuration, drop and canopy size for custom quote

Canopy configurations: Square, Rectangular or Round

Standard Overall Drop: 5' (Specify Drop, pricing for 5' drop or under standard Net)



ANDO PENDANT SERIES - #90P

Pendant Canopy

Material: Aluminum | Low Iron Tempered Glass | Brass

Finish Rectangular Tube & Canopy: Bronze Brown Powder Coat Finish Wire: Black

Finishes Stems: Clear Low Iron Tempered Glass, Etched Low Iron Tempered Glass, Satin Brass with Clear Coat

Size Frame: 1.5" x 1.5" x 14" length

Size Single Canopy: 7" length x 5" width

Standard Overall Drop: 5' (Specify Drop, pricing for 5' drop or under standard Net)

LIGHTING



CARRIL PENDANT - #1000P

Material Frame: Brass, Aluminum

Glass Low Iron: Frosted-Etched / Translucent

Finishes Frame: Satin Brass with Clear Coat, Antique Satin Brass with Clear Coat, Black Powder Coat, White Powder Coat or Bronze Brown Powder Coat

Canopy: Satin aluminum with brass flat bar finished same as frame

Size Frame 36" overall length x 7.5" height (glass top to frame bottom) x 4.5" width, Canopy size: 33" length x 5" width

Size Frame 30" overall length x 7.5" height (glass top to frame bottom) x 4.5" width, Canopy size: 27" length x 5" width

Size Frame 24" overall length x 7.5" height (glass top to frame bottom) x 4.5" width, Canopy size: 21" length x 5" width

For Longer Lengths Place 2 Or More Pendants End To End To Achieve Desired Overall Length

Finish 4 Adjustable Cables - Stainless Steel Standard (no other cable finish available) (Specify Overall Drop, pricing for 5' drop standard Net) 25 lb. Fixture Weight (J-Box Installation to Ceiling Joist Structure to be determined by Licensed Installer)

LED Strip Wired 3000K Warm - Driver Included Inside Canopy. Dimmable by using LED Wall Dimmer or LED Dimming System Compatible with LED Wiring

Custom Sizes Available Under 36" Length: Specify Length with Overall Drop for Custom Quote

LIGHTING



CARRIL PENDANT - #1000P

Material Frame: Brass, Aluminum

Glass Low Iron: Frosted-Etched / Translucent

Finishes Frame: Satin Brass with Clear Coat, Antique Satin Brass with Clear Coat, Black Powder Coat, White Powder Coat or Bronze Brown Powder Coat

Canopy: Satin aluminum with brass flat bar finished same as frame

Size Frame 36" overall length x 7.5" height (glass top to frame bottom) x 4.5" width, Canopy size: 33" length x 5" width

Size Frame 30" overall length x 7.5" height (glass top to frame bottom) x 4.5" width, Canopy size: 27" length x 5" width

Size Frame 24" overall length x 7.5" height (glass top to frame bottom) x 4.5" width, Canopy size: 21" length x 5" width

For Longer Lengths Place 2 Or More Pendants End To End To Achieve Desired Overall Length

Finish 4 Adjustable Cables - Stainless Steel Standard (no other cable finish available) (Specify Overall Drop, pricing for 5' drop standard Net) 25 lb. Fixture Weight (J-Box Installation to Ceiling Joist Structure to be determined by Licensed Installer)

LED Strip Wired 3000K Warm - Driver Included Inside Canopy. Dimmable by using LED Wall Dimmer or LED Dimming System Compatible with LED Wiring

Custom Sizes Available Under 36" Length: Specify Length with Overall Drop for Custom Quote

LIGHTING



CARRIL PENDANT - #1000P

Material Frame: Brass, Aluminum

Glass Low Iron: Frosted-Etched / Translucent

Finishes Frame: Satin Brass with Clear Coat, Antique Satin Brass with Clear Coat, Black Powder Coat, White Powder Coat or Bronze Brown Powder Coat

Canopy: Satin aluminum with brass flat bar finished same as frame

Size Frame 36" overall length x 7.5" height (glass top to frame bottom) x 4.5" width, Canopy size: 33" length x 5" width

Size Frame 30" overall length x 7.5" height (glass top to frame bottom) x 4.5" width, Canopy size: 27" length x 5" width

Size Frame 24" overall length x 7.5" height (glass top to frame bottom) x 4.5" width, Canopy size: 21" length x 5" width

For Longer Lengths Place 2 Or More Pendants End To End To Achieve Desired Overall Length

Finish 4 Adjustable Cables - Stainless Steel Standard (no other cable finish available) (Specify Overall Drop, pricing for 5' drop standard Net) 25 lb. Fixture Weight (J-Box Installation to Ceiling Joist Structure to be determined by Licensed Installer)

LED Strip Wired 3000K Warm - Driver Included Inside Canopy. Dimmable by using LED Wall Dimmer or LED Dimming System Compatible with LED Wiring

Custom Sizes Available Under 36" Length: Specify Length with Overall Drop for Custom Quote

LIGHTING



EIKO PENDANT - #34P

Material: Metal Frame / Fabric Shade

Finishes Frame: Bronze Brown or Black Powder Coat

Shade Top Metal Saucer Size: 26" diameter Shade Size: 23" top x 24" bottom diameter x 17" ht. Canopy Size: 6" diameter

(Specify Drop, pricing for 5' drop or under standard)

Shade Materials: White Linen or White Silk Pongee


Translucent - Lining standard on all shades

Metal Frame @ Top of Fabric Shade with Translucent White Frosted Diffuser at Bottom

Specify Shade with or without - 3" Opaque Band Inside Bottom of Shade

(2 x 100 Watt LED Bulbs Maximum)

LIGHTING



LOTUS PENDANT - #107P

(Satin Brass with Clear Coat finish shown)

Material Frame: Brass, Stainless Steel or Aluminum

Finishes Petals/Canopy: Satin Brass with Clear Coat, Antique Satin Brass with Clear Coat, Satin Stainless Steel; Black, White or Bronze Brown Powder Coat

Finish Center Square Tube: Satin or Dark Antique Aluminum with Clear Coat, Powder Coat Finish Cables: Stainless Steel Standard (no other cable finish available) Finish Electrical Wire: Clear Silver or Black


PETALS Color Combinations with Satin Brass Finish Inside: Black Antique Outside/Brass Inside with Clear Coat, Light Antique Satin Brass Outside/ Brass Inside with Clear Coat, Dark Antique Satin Brass Outside/Brass Inside with Clear Coat

Size Frame: 9" width x 15" height x 6" depth / 5' overall drop (5" x 6" Canopy) (Specify Drop, pricing for 5' drop or under standard)

(Variations in all Finishes are inherent in this handmade product)

(2 x 60 Watt LED Bulbs Maximum / Included)

LIGHTING



LOTUS PENDANT - #107P

(Satin Brass with Clear Coat finish shown)

Material Frame: Brass, Stainless Steel or Aluminum

Finishes Petals/Canopy: Satin Brass with Clear Coat, Antique Satin Brass with Clear Coat, Satin Stainless Steel; Black, White or Bronze Brown Powder Coat

Finish Center Square Tube: Satin or Dark Antique Aluminum with Clear Coat, Powder Coat Finish Cables: Stainless Steel Standard (no other cable finish available) Finish Electrical Wire: Clear Silver or Black

PETALS Color Combinations with Satin Brass Finish Inside: Black Antique Outside/Brass Inside with Clear Coat, Light Antique Satin Brass Outside/ Brass Inside with Clear Coat, Dark Antique Satin Brass Outside/Brass Inside with Clear Coat

Size Frame: 9" width x 15" height x 6" depth / 5' overall drop (5" x 6" Canopy) (Specify Drop, pricing for 5' drop or under standard)

(Variations in all Finishes are inherent in this handmade product)

(2 x 60 Watt LED Bulbs Maximum / Included)

LIGHTING



LOTUS PENDANT - #107P

(Black Antique Satin Brass with Clear Coat finish shown)

Material Frame: Brass, Stainless Steel or Aluminum

Finishes Petals/Canopy: Satin Brass with Clear Coat, Antique Satin Brass with Clear Coat, Satin Stainless Steel; Black, White or Bronze Brown Powder Coat

Finish Center Square Tube: Satin or Dark Antique Aluminum with Clear Coat, Powder Coat Finish Cables: Stainless Steel Standard (no other cable finish available) Finish Electrical Wire: Clear Silver or Black

PETALS Color Combinations with Satin Brass Finish Inside: Black Antique Outside/Brass Inside with Clear Coat, Light Antique Satin Brass Outside/ Brass Inside with Clear Coat, Dark Antique Satin Brass Outside/Brass Inside with Clear Coat

Size Frame: 9" width x 15" height x 6" depth / 5' overall drop (5" x 6" Canopy) (Specify Drop, pricing for 5' drop or under standard)

(Variations in all Finishes are inherent in this handmade product)

(2 x 60 Watt LED Bulbs Maximum / Included)

LIGHTING



LOTUS PENDANT - #107P

(White Powder Coat finish shown)

Material Frame: Brass, Stainless Steel or Aluminum

Finishes Petals/Canopy: Satin Brass with Clear Coat, Antique Satin Brass with Clear Coat, Satin Stainless Steel; Black, White or Bronze Brown Powder Coat

Finish Center Square Tube: Satin or Dark Antique Aluminum with Clear Coat, Powder Coat Finish Cables: Stainless Steel Standard (no other cable finish available) Finish Electrical Wire: Clear Silver or Black

PETALS Color Combinations with Satin Brass Finish Inside: Black Antique Outside/Brass Inside with Clear Coat, Light Antique Satin Brass Outside/ Brass Inside with Clear Coat, Dark Antique Satin Brass Outside/Brass Inside with Clear Coat

Size Frame: 9" width x 15" height x 6" depth / 5' overall drop (5" x 6" Canopy) (Specify Drop, pricing for 5' drop or under standard)

(Variations in all Finishes are inherent in this handmade product)

(2 x 60 Watt LED Bulbs Maximum / Included)

LIGHTING



LUCID PENDANT - #23P

9" Pendant

Material: Etched Acrylic Cylinder / Stainless Steel

Finish Canopy and Wire Tube: Black or Bronze Brown Powder Coat, Polished or Satin Stainless Steel

Finish 3 Cables: Stainless Steel Standard (no other cable finish available) Finish Electrical Wire: Black Standard

Size Etched Acrylic Cylinder: 9" diameter x 1" height (8" diameter Canopy)

Standard Overall Drop: 5' (Specify Drop, pricing for 5' drop or under standard Net)

(1 x 60 Watt LED Bulb Maximum - Included)

(Variations in all Finishes are inherent in this handmade product)

LIGHTING



LUCID PENDANT - #23P

9" Pendant

Material: Etched Acrylic Cylinder / Stainless Steel

Finish Canopy and Wire Tube: Black or Bronze Brown Powder Coat, Polished or Satin Stainless Steel

Finish 3 Cables: Stainless Steel Standard (no other cable finish available) Finish Electrical Wire: Black Standard

Size Etched Acrylic Cylinder: 9" diameter x 1" height (8" diameter Canopy)

Standard Overall Drop: 5' (Specify Drop, pricing for 5' drop or under standard Net)

(1 x 60 Watt LED Bulb Maximum - Included)

(Variations in all Finishes are inherent in this handmade product)

LIGHTING



MARX PENDANT - #44P

Material: Steel / Fabric Shade

Finish Stems, Canopy & Body Interior: Black Powder Coat or Bronze Brown Powder Coat

Size Long Pendant Frame: 48"-60" length x 7" width x 7" height (Specify overall drop) Rectangular Canopy scaled to final overall size

Standard Overall Drop 5' (Specify Drop, pricing for 5' drop or under at standard Net)

Rectangular Shade can also be specified in any of the available fabric shade materials with or without Metal Accent

SHADE OPTIONS Translucent - Lining standard on all shades

Shade Materials: White or Natural Silk Pongee, White Linen, Black Silk Pongee

50 lb. Fixture Weight (J-Box Installation or Wood Blocking Installation to be determined by Licensed Installer)

CUSTOM SIZES AVAILABLE: Specify Body Size & Overall Drop for Custom Quote

(4 x 60-100 Watt 4" Tubular or A Shape Incandescent Bulbs Maximum)



PANORAMA GLACIARES - #62 - PENDANT

Material: Steel Frame / Quartz Crystal Stones or Onyx Stones

Finish Quartz: Polished Stones (shown) Finish Onyx: Honed Onyx Stones (shown with stainless steel hanging tubes)

Finish Frame: Black Powder Coat, Bronze Brown Powder Coat or White Powder Coat **Finish Frame:** Polished or Satin Stainless Steel (solid stainless steel material)

Diffuser at bottom: Translucent White Frosted Tempered Glass Size: 30" or 36" Body - Standard: Shown 36" diameter x 8" Ring Height including Stones

Canopy 12" diameter / Standard Overall Drop 5' (**Specify Overall Drop**, pricing for 5' drop or under - standard)

60 lb. Fixture Weight (J-Box Installation or Wood Blocking Installation to be determined by Licensed Installer)

Cable Option: May be ordered with 4 stainless hanging cables (instead of 4 hanging tubes). Center wire tube remains on either option.

Finish 4 Cables - Stainless Steel Standard (no other cable finish available)

(Quartz Stones or Onyx Stones vary in Size, Shape, Texture, Veining & Color - Each piece is different)

Variations in finish are inherent aspects of this product

(10 x 40 Watt A15 Shape Small Incandescent or LED Bulbs Maximum)



PANORAMA ONYX - #62 - PENDANT

Material: Steel Frame / Quartz Crystal Stones or Onyx Stones

Finish Onyx: Honed Onyx Stones (shown) Finish Quartz: Polished Stones (shown with stainless steel hanging tubes)

Finish Frame: Black Powder Coat, Bronze Brown Powder Coat or White Powder Coat **Finish Frame:** Polished or Satin Stainless Steel (solid stainless steel material)

Diffuser at bottom: Translucent White Frosted Tempered Glass Size: 30" or 36" Body - Standard: Shown 36" diameter x 8" Ring Height including Stones

Canopy 12" diameter / Standard Overall Drop 5' (**Specify Overall Drop**, pricing for 5' drop or under - standard)

60 lb. Fixture Weight (J-Box Installation or Wood Blocking Installation to be determined by Licensed Installer)

Cable Option: May be ordered with 4 stainless hanging cables (instead of 4 hanging tubes). Center wire tube remains on either option.

Finish 4 Cables - Stainless Steel Standard (no other cable finish available)

(Quartz Stones or Onyx Stones vary in Size, Shape, Texture, Veining & Color - Each piece is different)

Variations in finish are inherent aspects of this product

(10 x 40 Watt A15 Shape Small Incandescent or LED Bulbs Maximum)



PANORAMA GLACIARES - #62 - PENDANT

Material: Steel Frame / Quartz Crystal Stones or Onyx Stones

Finish Quartz: Polished Stones (shown) Finish Onyx: Honed Onyx Stones (shown with stainless steel hanging tubes)

Finish Frame: Black Powder Coat, Bronze Brown Powder Coat or White Powder Coat **Finish Frame:** Polished or Satin Stainless Steel (solid stainless steel material)

Diffuser at bottom: Translucent White Frosted Tempered Glass Size: 30" or 36" Body - Standard: Shown 36" diameter x 8" Ring Height including Stones

Canopy 12" diameter / Standard Overall Drop 5' (**Specify Overall Drop**, pricing for 5' drop or under - standard)

60 lb. Fixture Weight (J-Box Installation or Wood Blocking Installation to be determined by Licensed Installer)

Cable Option: May be ordered with 4 stainless hanging cables (instead of 4 hanging tubes). Center wire tube remains on either option.

Finish 4 Cables - Stainless Steel Standard (no other cable finish available)

(Quartz Stones or Onyx Stones vary in Size, Shape, Texture, Veining & Color - Each piece is different)

Variations in finish are inherent aspects of this product

(10 x 40 Watt A15 Shape Small Incandescent or LED Bulbs Maximum)



PANORAMA - #62R - RING ONLY PENDANT

Material: Steel Frame Panorama Ring: 30" or 36" Dia. x 5" ht. without stones

Finish Frame: Black Powder Coat or Bronze Brown Powder Coat, White Powder Coat Finish Frame: Polished or Satin Stainless Steel (stainless steel material) (shown with stainless steel hanging tubes)

Diffuser at bottom: Translucent White Frosted Tempered Glass Canopy 12" diameter / Standard Overall Drop 5' (Specify Overall Drop, pricing for 5' drop or under standard)

40 lb. Fixture Weight (J-Box Installation or Wood Blocking Installation to be determined by Licensed Installer)

Cable Option: May be ordered with 4 stainless hanging cables (instead of 4 hanging tubes). Center wire tube remains on either option.

Finish 4 Cables - Stainless Steel Standard (no other cable finish available)

Variations in finish are inherent aspects of this product

(10 x 40 Watt A Shape Small Incandescent or LED Bulbs Maximum)



PANORAMA - #62R - RING ONLY PENDANT

Material: Steel Frame Panorama Ring: 30" or 36" Dia. x 5" ht. without stones

Finish Frame: Black Powder Coat or Bronze Brown Powder Coat, White Powder Coat Finish Frame: Polished or Satin Stainless Steel (stainless steel material) (shown with stainless steel hanging cables)

Diffuser at bottom: Translucent White Frosted Tempered Glass Canopy 12" diameter / Standard Overall Drop 5' (Specify Overall Drop, pricing for 5' drop or under standard)

40 lb. Fixture Weight (J-Box Installation or Wood Blocking Installation to be determined by Licensed Installer)

Cable Option: May be ordered with 4 stainless hanging cables (instead of 4 hanging tubes). Center wire tube remains on either option.

Finish 4 Cables - Stainless Steel Standard (no other cable finish available)

Variations in finish are inherent aspects of this product

(10 x 40 Watt A Shape Small Incandescent or LED Bulbs Maximum)



PONTE PENDANT - #104P

(Antique Satin Brass with Clear Coat finish shown)

Material Frame: Brass or Stainless Steel

Finishes Frame: Satin Brass with Clear Coat, Antique Satin Brass with Clear Coat, Satin Stainless Steel; Black, White or Bronze Brown Powder Coat

Cord Finishes: Black or Clear Silver Plastic, Red Fabric

Size Frame: 18.5" width at ceiling x 15.5" width bottom x 3" depth frame x 18" drop with Shade **Canopy size: 5" x 5" square**

Size Shade: 14" diameter x 4" ht. (sits inside frame) with Translucent White Frosted Diffuser at Bottom

Shade Materials: White or Natural Silk Pongee, White Linen, Black Silk Pongee

Translucent Lining Standard on all shades

(Variations in all Finishes are inherent in this handmade product)

(2 x 60 Watt E26 LED Bulb Maximum / Included)



PONTE PENDANT - #104P

(Satin Brass with Clear Coat finish shown)

Material Frame: Brass or Stainless Steel

Finishes Frame: Satin Brass with Clear Coat, Antique Satin Brass with Clear Coat, Satin Stainless Steel; Black, White or Bronze Brown Powder Coat

Cord Finishes: Black or Clear Silver Plastic, Red Fabric

Size Frame: 18.5" width at ceiling x 15.5" width bottom x 3" depth frame x 18" drop with Shade **Canopy size: 5" x 5" square**

Size Shade: 14" diameter x 4" ht. (sits inside frame) with Translucent White Frosted Diffuser at Bottom

Shade Materials: White or Natural Silk Pongee, White Linen, Black Silk Pongee

Translucent Lining Standard on all shades

(Variations in all Finishes are inherent in this handmade product)

(2 x 60 Watt E26 LED Bulb Maximum / Included)

LIGHTING



SKALA PENDANT - #78P

(Satin Brass with Clear Coat finish shown)

Material: Brass, Stainless Steel or Aluminum

Finish Frame & Canopy Solid Color: Satin Brass with Clear Coat, Dark or Light Antique Satin Brass with Clear Coat, Satin Stainless Steel; Black, Bronze Brown or White Powder Coat

Color combinations with Satin Brass Finish Inside: Black Antique Outside/Brass Inside with Clear Coat, Light Antique Satin Brass Outside/ Brass Inside with Clear Coat, Dark Antique Satin Brass Outside/Brass Inside with Clear Coat

Finish 3 Cables: Stainless Steel Standard (no other cable finishes available) **Finish Electrical Wire:** Clear Silver Standard (black cord with dark finishes)

Size - A Orientation: 10" bottom diameter x 22" height x 5' overall standard drop (5" x 6" Canopy)

Size - V Orientation: 10" Top diameter x 22" height x 5' overall standard drop (5" x 6" Canopy) (Specify Drop, pricing for 5' drop or under standard)

(Can be suspended in either Orientation A-wider at bottom or V-wider at top) (must be ordered in the orientation desired – cannot be reversed on site)

(Variations in all Finishes are inherent in this handmade product)

LIGHTING



SKALA PENDANT - #78P

(Satin Brass with Clear Coat finish shown)

Material: Brass, Stainless Steel or Aluminum

Finish Frame & Canopy Solid Color: Satin Brass with Clear Coat, Dark or Light Antique Satin Brass with Clear Coat, Satin Stainless Steel; Black, Bronze Brown or White Powder Coat

Color combinations with Satin Brass Finish Inside: Black Antique Outside/Brass Inside with Clear Coat, Light Antique Satin Brass Outside/ Brass Inside with Clear Coat, Dark Antique Satin Brass Outside/Brass Inside with Clear Coat

Finish 3 Cables: Stainless Steel Standard (no other cable finishes available) **Finish Electrical Wire:** Clear Silver Standard (black cord with dark finishes)

Size - A Orientation: 10" bottom diameter x 22" height x 5' overall standard drop (5" x 6" Canopy)

Size - V Orientation: 10" Top diameter x 22" height x 5' overall standard drop (5" x 6" Canopy) (Specify Drop, pricing for 5' drop or under standard)

(Can be suspended in either Orientation A-wider at bottom or V-wider at top) (must be ordered in the orientation desired – cannot be reversed on site)

(Variations in all Finishes are inherent in this handmade product)

LIGHTING



SKALA PENDANT - #78P

(Satin Brass with Clear Coat finish shown)

Material: Brass, Stainless Steel or Aluminum

Finish Frame & Canopy Solid Color: Satin Brass with Clear Coat, Dark or Light Antique Satin Brass with Clear Coat, Satin Stainless Steel; Black, Bronze Brown or White Powder Coat

Color combinations with Satin Brass Finish Inside: Black Antique Outside/Brass Inside with Clear Coat, Light Antique Satin Brass Outside/ Brass Inside with Clear Coat, Dark Antique Satin Brass Outside/Brass Inside with Clear Coat

Finish 3 Cables: Stainless Steel Standard (no other cable finishes available)

Finish Electrical Wire: Clear Silver Standard (black cord with dark finishes)

Size - A Orientation: 10" bottom diameter x 22" height x 5' overall standard drop (5" x 6" Canopy)

Size - V Orientation (shown): 10" Top diameter x 22" height x 5' overall standard drop (5" x 6" Canopy) (Specify Drop, pricing for 5' drop or under standard)

(Can be suspended in either Orientation A-wider at bottom or V-wider at top) (must be ordered in the orientation desired – cannot be reversed on site)

(Variations in all Finishes are inherent in this handmade product)

LIGHTING



SKALA PENDANT - #78P

(Light Antique Satin Brass with Clear Coat finish shown)

Material: Brass, Stainless Steel or Aluminum

Finish Frame & Canopy Solid Color: Satin Brass with Clear Coat, Dark or Light Antique Satin Brass with Clear Coat, Satin Stainless Steel; Black, Bronze Brown or White Powder Coat

Color combinations with Satin Brass Finish Inside: Black Antique Outside/Brass Inside with Clear Coat, Light Antique Satin Brass Outside/ Brass Inside with Clear Coat, Dark Antique Satin Brass Outside/Brass Inside with Clear Coat

Finish 3 Cables: Stainless Steel Standard (no other cable finishes available)

Finish Electrical Wire: Clear Silver Standard (black cord with dark finishes)

Size - A Orientation: 10" bottom diameter x 22" height x 5' overall standard drop (5" x 6" Canopy)

Size - V Orientation: 10" Top diameter x 22" height x 5' overall standard drop (5" x 6" Canopy) (Specify Drop, pricing for 5' drop or under standard)

(Can be suspended in either Orientation A-wider at bottom or V-wider at top) (must be ordered in the orientation desired – cannot be reversed on site)

(Variations in all Finishes are inherent in this handmade product)

LIGHTING



SKALA PENDANT - #78P

(Dark Antique Satin Brass with Clear Coat finish shown)

Material: Brass, Stainless Steel or Aluminum

Finish Frame & Canopy Solid Color: Satin Brass with Clear Coat, Dark or Light Antique Satin Brass with Clear Coat, Satin Stainless Steel; Black, Bronze Brown or White Powder Coat

Color combinations with Satin Brass Finish Inside: Black Antique Outside/Brass Inside with Clear Coat, Light Antique Satin Brass Outside/ Brass Inside with Clear Coat, Dark Antique Satin Brass Outside/Brass Inside with Clear Coat

Finish 3 Cables: Stainless Steel Standard (no other cable finishes available)

Finish Electrical Wire: Clear Silver Standard (black cord with dark finishes)

Size - A Orientation: 10" bottom diameter x 22" height x 5' overall standard drop (5" x 6" Canopy)

Size - V Orientation: 10" Top diameter x 22" height x 5' overall standard drop (5" x 6" Canopy) (Specify Drop, pricing for 5' drop or under standard)

(Can be suspended in either Orientation A-wider at bottom or V-wider at top) (must be ordered in the orientation desired – cannot be reversed on site)

(Variations in all Finishes are inherent in this handmade product)

LIGHTING



SKALA PENDANT - #78P

(Black Satin Brass with Clear Coat finish shown)

Material: Brass, Stainless Steel or Aluminum

Finish Frame & Canopy Solid Color: Satin Brass with Clear Coat, Dark or Light Antique Satin Brass with Clear Coat, Satin Stainless Steel; Black, Bronze Brown or White Powder Coat

Color combinations with Satin Brass Finish Inside: Black Antique Outside/Brass Inside with Clear Coat, Light Antique Satin Brass Outside/ Brass Inside with Clear Coat, Dark Antique Satin Brass Outside/Brass Inside with Clear Coat

Finish 3 Cables: Stainless Steel Standard (no other cable finishes available) **Finish Electrical Wire:** Clear Silver Standard (black cord with dark finishes)

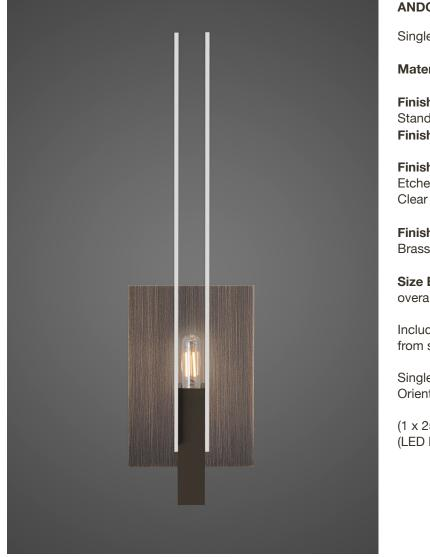
Size - A Orientation: 10" bottom diameter x 22" height x 5' overall standard drop (5" x 6" Canopy)

Size - V Orientation: 10" Top diameter x 22" height x 5' overall standard drop (5" x 6" Canopy) (Specify Drop, pricing for 5' drop or under standard)

(Can be suspended in either Orientation A-wider at bottom or V-wider at top) (must be ordered in the orientation desired – cannot be reversed on site)

(Variations in all Finishes are inherent in this handmade product)

LIGHTING



ANDO SCONCE - #90S-B

Single Bulb Sconce

Material: Aluminum | Low Iron Tempered Glass | Brass

Finish Rectangular Tube: Bronze Brown Powder Coat Standard Finish Wire: Black

Finishes Stems: Clear Low Iron Tempered Glass, Etched Low Iron Tempered Glass, Satin Brass with Clear Coat

Finishes Backplate: Satin Brass or Antique Satin Brass with Clear Coat, Bronze Brown Powder Coat

Size B Sconce: 5" width x 5.25" ht. Backplate x 14.5" overall height x 3.5" depth

Includes 4" universal mount plate (4" to J-Box Center from stem bottom)

Single Bulb Version can be mounted with Bulb Orientation Upward or Downward

LIGHTING



ANDO SCONCE - #90S-A

Double Bulb Sconce

Material: Aluminum | Low Iron Tempered Glass | Brass

Finish Rectangular Tube: Bronze Brown Powder Coat Standard

Finishes Stems: Clear Low Iron Tempered Glass, Etched Low Iron Tempered Glass, Satin Brass with Clear Coat

Finishes Backplate: Satin Brass or Antique Satin Brass with Clear Coat, Bronze Brown Powder Coat

Size A Sconce: 4" width x 17" overall height x 3.5" depth

Includes 4" universal mount plate (J-Box Centered)

Double Bulb Version can be mounted Horizontally or Vertically

LIGHTING



ANDO SCONCE - #90S-A

Double Bulb Sconce

Material: Aluminum | Low Iron Tempered Glass | Brass

Finish Rectangular Tube: Bronze Brown Powder Coat Standard

Finishes Stems: Clear Low Iron Tempered Glass, Etched Low Iron Tempered Glass, Satin Brass with Clear Coat

Finishes Backplate: Satin Brass or Antique Satin Brass with Clear Coat, Bronze Brown Powder Coat

Size A Sconce: 4" width x 17" overall height x 3.5" depth

Includes 4" universal mount plate (J-Box Centered)

Double Bulb Version can be mounted Horizontally or Vertically

LIGHTING



ANDO SCONCE - #90S-B

Single Bulb Sconce

Material: Aluminum | Low Iron Tempered Glass | Brass

Finish Rectangular Tube: Bronze Brown Powder Coat Standard

Finishes Stems: Clear Low Iron Tempered Glass, Etched Low Iron Tempered Glass, Satin Brass with Clear Coat

Finishes Backplate: Satin Brass or Antique Satin Brass with Clear Coat, Bronze Brown Powder Coat

Size B Sconce: 5" width x 5.25" ht. Backplate x 14.5" overall height x 3.5" depth

Includes 4" universal mount plate (4" to J-Box Center from stem bottom)

Single Bulb Version can be mounted with Bulb Orientation Upward or Downward

LIGHTING



ANDO SCONCE - #90S-B

Single Bulb Sconce

Material: Aluminum | Low Iron Tempered Glass | Brass

Finish Rectangular Tube: Bronze Brown Powder Coat Standard

Finishes Stems: Clear Low Iron Tempered Glass, Etched Low Iron Tempered Glass, Satin Brass with Clear Coat

Finishes Backplate: Satin Brass or Antique Satin Brass with Clear Coat, Bronze Brown Powder Coat

Size B Sconce: 5" width x 5.25" ht. Backplate x 14.5" overall height x 3.5" depth

Includes 4" universal mount plate (4" to J-Box Center from stem bottom)

Single Bulb Version can be mounted with Bulb Orientation Upward or Downward

LIGHTING



ANDO SCONCE - #90S-A

Double Bulb Sconce

Material: Aluminum | Low Iron Tempered Glass | Brass

Finish Rectangular Tube: Bronze Brown Powder Coat Standard

Finishes Stems: Clear Low Iron Tempered Glass, Etched Low Iron Tempered Glass, Satin Brass with Clear Coat

Finishes Backplate: Satin Brass or Antique Satin Brass with Clear Coat, Bronze Brown Powder Coat

Size A Sconce: 4" width x 17" overall height x 3.5" depth

Includes 4" universal mount plate (J-Box Centered)

Double Bulb Version can be mounted Horizontally or Vertically

LIGHTING



ANDO SCONCE - #90S-A

Double Bulb Sconce

Material: Aluminum | Low Iron Tempered Glass | Brass

Finish Rectangular Tube: Bronze Brown Powder Coat Standard

Finishes Stems: Clear Low Iron Tempered Glass, Etched Low Iron Tempered Glass, Satin Brass with Clear Coat

Finishes Backplate: Satin Brass or Antique Satin Brass with Clear Coat, Bronze Brown Powder Coat

Size A Sconce: 4" width x 17" overall height x 3.5" depth

Includes 4" universal mount plate (J-Box Centered)

Double Bulb Version can be mounted Horizontally or Vertically

LIGHTING



ANDO SCONCE - #90S-A

Double Bulb Sconce

Material: Aluminum | Low Iron Tempered Glass | Brass

Finish Rectangular Tube: Bronze Brown Powder Coat Standard

Finishes Stems: Clear Low Iron Tempered Glass, Etched Low Iron Tempered Glass, Satin Brass with Clear Coat

Finishes Backplate: Satin Brass or Antique Satin Brass with Clear Coat, Bronze Brown Powder Coat

Size A Sconce: 4" width x 17" overall height x 3.5" depth

Includes 4" universal mount plate (J-Box Centered)

Double Bulb Version can be mounted Horizontally or Vertically



GLACIARES SCONCE - #38S-A

(Black powder coat finish shown)

Material: Metal and Polished Quartz Crystal Stone or Etched Glass

Finishes Body: Black, Bronze Brown or White Powder Coat, Polished or Satin Stainless Steel, Satin Brass w/ clear coat

A. Vertical Single Bracket Size: 6.5" width x 4" depth x 14" ht. (4" projection) includes 4" universal plate (J-Box centered)


(Custom sizes quoted upon request)

(QUARTZ CRYSTAL STONE WILL VARY IN COLOR AND TEXTURE - some may contain bronze hues as part of the natural veins)

(Stone may chip slightly in the naturally occurring hairline fractures and should not be interpreted as a defect)

(Each piece is different)

Diffusers Are Included With This Sconce - Vertical or Horizontal



GLACIARES SCONCE - #38S-A

(Satin Brass finish shown)

Material: Metal and Polished Quartz Crystal Stone or Etched Glass

Finishes Body: Black, Bronze Brown or White Powder Coat, Polished or Satin Stainless Steel, Satin Brass w/ clear coat

A. Vertical Single Bracket Size: 6.5" width x 4" depth x 14" ht. (4" projection) includes 4" universal plate (J-Box centered)

(Custom sizes quoted upon request)

(QUARTZ CRYSTAL STONE WILL VARY IN COLOR AND TEXTURE - some may contain bronze hues as part of the natural veins)

(Stone may chip slightly in the naturally occurring hairline fractures and should not be interpreted as a defect)

(Each piece is different)

Diffusers Are Included With This Sconce - Vertical or Horizontal



GLACIARES SCONCE - #38S-A

(Polished Stainless Steel finish shown)

Material: Metal and Polished Quartz Crystal Stone or Etched Glass

Finishes Body: Black, Bronze Brown or White Powder Coat, Polished or Satin Stainless Steel, Satin Brass w/ clear coat

A. Vertical Single Bracket Size: 6.5" width x 4" depth x 14" ht. (4" projection) includes 4" universal plate (J-Box centered)

(Custom sizes quoted upon request)

(QUARTZ CRYSTAL STONE WILL VARY IN COLOR AND TEXTURE - some may contain bronze hues as part of the natural veins)

(Stone may chip slightly in the naturally occurring hairline fractures and should not be interpreted as a defect)

(Each piece is different)

Diffusers Are Included With This Sconce - Vertical or Horizontal



GLACIARES SCONCE - #38S-A

(Etched Glass / Polished Stainless finish shown)

Material: Metal and Polished Quartz Crystal Stone or Etched Glass

Finishes Body: Black, Bronze Brown or White Powder Coat, Polished or Satin Stainless Steel, Satin Brass w/ clear coat

A. Vertical Single Bracket Size: 6.5" width x 4" depth x 14" ht. (4" projection) includes 4" universal plate (J-Box centered)

(Custom sizes quoted upon request)

(QUARTZ CRYSTAL STONE WILL VARY IN COLOR AND TEXTURE - some may contain bronze hues as part of the natural veins)

(Stone may chip slightly in the naturally occurring hairline fractures and should not be interpreted as a defect)

(Each piece is different)

Diffusers Are Included With This Sconce - Vertical or Horizontal

LIGHTING



GLACIARES SCONCE - #38S-C

(Satin Stainless Steel finish shown)

Material: Metal and Polished Quartz Crystal Stone or Etched Glass

Finishes Body: Black, Bronze Brown or White Powder Coat, Polished or Satin Stainless Steel, Satin Brass w/ clear coat

C. Vertical Double Bracket Size: 3.5" front width x 4" depth x 18" ht. (4" projection) includes 4" universal plate (Additional Flat Backplate Included – 4.25" width) (J-Box centered)

(Custom sizes quoted upon request)

(QUARTZ CRYSTAL STONE WILL VARY IN COLOR AND TEXTURE - some may contain bronze hues as part of the natural veins)

(Stone may chip slightly in the naturally occurring hairline fractures and should not be interpreted as a defect)

(Each piece is different)

Diffusers Are Included With This Sconce - Vertical or Horizontal

LIGHTING



GLACIARES SCONCE - #38S-C

(Black Powder Coat finish shown)

Material: Metal and Polished Quartz Crystal Stone or Etched Glass

Finishes Body: Black, Bronze Brown or White Powder Coat, Polished or Satin Stainless Steel, Satin Brass w/ clear coat

C. Vertical Double Bracket Size: 3.5" front width x 4" depth x 18" ht. (4" projection) includes 4" universal plate (Additional Flat Backplate Included – 4.25" width) (J-Box centered)

(Custom sizes quoted upon request)

(QUARTZ CRYSTAL STONE WILL VARY IN COLOR AND TEXTURE - some may contain bronze hues as part of the natural veins)

(Stone may chip slightly in the naturally occurring hairline fractures and should not be interpreted as a defect)

(Each piece is different)

Diffusers Are Included With This Sconce - Vertical or Horizontal

LIGHTING



GLACIARES SCONCE - #38S-D

(Polished Stainless Steel finish shown)

Material: Metal and Polished Quartz Crystal Stone or Etched Glass

Finishes Body: Black, Bronze Brown or White Powder Coat, Polished or Satin Stainless Steel, Satin Brass w/ clear coat

D. Vertical 4-Bracket Size: 4" backplate width / 5" front width x 4" depth x 18" ht. (4" projection) includes 4" universal plate (J-Box centered)

(Custom sizes quoted upon request)

(QUARTZ CRYSTAL STONE WILL VARY IN COLOR AND TEXTURE - some may contain bronze hues as part of the natural veins)

(Stone may chip slightly in the naturally occurring hairline fractures and should not be interpreted as a defect)

(Each piece is different)

Diffusers Are Included With This Sconce - Vertical or Horizontal

LIGHTING



GLACIARES SCONCE - #38S-D

(Polished Stainless Steel finish shown)

Material: Metal and Polished Quartz Crystal Stone or Etched Glass

Finishes Body: Black, Bronze Brown or White Powder Coat, Polished or Satin Stainless Steel, Satin Brass w/ clear coat

D. Vertical 4-Bracket Size: 4" backplate width / 5" front width x 4" depth x 18" ht. (4" projection) includes 4" universal plate (J-Box centered)

(Custom sizes quoted upon request)

(QUARTZ CRYSTAL STONE WILL VARY IN COLOR AND TEXTURE - some may contain bronze hues as part of the natural veins)

(Stone may chip slightly in the naturally occurring hairline fractures and should not be interpreted as a defect)

(Each piece is different)

Diffusers Are Included With This Sconce - Vertical or Horizontal

LIGHTING



GLACIARES SCONCE - #38S-D

(Polished Stainless Steel, etched glass finish shown)

Material: Metal and Polished Quartz Crystal Stone or Etched Glass

Finishes Body: Black, Bronze Brown or White Powder Coat, Polished or Satin Stainless Steel, Satin Brass w/ clear coat

D. Vertical 4-Bracket Size: 4" backplate width / 5" front width x 4" depth x 18" ht. (4" projection) includes 4" universal plate (J-Box centered)

(Custom sizes quoted upon request)

(QUARTZ CRYSTAL STONE WILL VARY IN COLOR AND TEXTURE - some may contain bronze hues as part of the natural veins)

(Stone may chip slightly in the naturally occurring hairline fractures and should not be interpreted as a defect)

(Each piece is different)

Diffusers Are Included With This Sconce - Vertical or Horizontal



GLACIARES SCONCE - #38S-B

(Satin Stainless finish shown)

Material: Metal and Polished Quartz Crystal Stone or Etched Glass

Finishes Body: Black, Bronze Brown or White Powder Coat, Polished or Satin Stainless Steel, Satin Brass w/ clear coat

B. Horizontal Size: 16" width x 4" depth x 8" ht. (4" projection) includes 4" universal plate (J-Box centered)

(Custom sizes quoted upon request)

(QUARTZ CRYSTAL STONE WILL VARY IN COLOR AND TEXTURE - some may contain bronze hues as part of the natural veins)

(Stone may chip slightly in the naturally occurring hairline fractures and should not be interpreted as a defect)

(Each piece is different)

Diffusers Are Included With This Sconce - Vertical or Horizontal



LOTUS SCONCE - #107S

(Satin Brass with Clear Coat finish shown)

Material: Brass, Stainless Steel or Aluminum

Finishes Petals/Backplate: Satin Brass with Clear Coat, Antique Satin Brass with Clear Coat, Satin Stainless Steel; Black, White or Bronze Brown Powder Coat


PETALS Color Combinations with Satin Brass Finish Inside: Black Antique Outside/Brass Inside with Clear Coat, Light Antique Satin Brass Outside/ Brass Inside with Clear Coat, Dark Antique Satin Brass Outside/Brass Inside with Clear Coat

Size: 8" width x 15" height x 4" depth / Includes 4" universal mount plate Backplate: 6.5" wide x 5" ht. (5" to J-Box Center from bottom of Sconce Petal)

Can be Mounted with Petal Orientation Upward or Downward

(Variations in all Finishes are inherent in this handmade product)

(2 x 60 Watt LED Bulb Maximum / Included)



LOTUS SCONCE - #107S

(Black Antique Satin finish shown)

Material: Brass, Stainless Steel or Aluminum

Finishes Petals/Backplate: Satin Brass with Clear Coat, Antique Satin Brass with Clear Coat, Satin Stainless Steel; Black, White or Bronze Brown Powder Coat

PETALS Color Combinations with Satin Brass Finish Inside: Black Antique Outside/Brass Inside with Clear Coat, Light Antique Satin Brass Outside/ Brass Inside with Clear Coat, Dark Antique Satin Brass Outside/Brass Inside with Clear Coat

Size: 8" width x 15" height x 4" depth / Includes 4" universal mount plate Backplate: 6.5" wide x 5" ht. (5" to J-Box Center from bottom of Sconce Petal)

Can be Mounted with Petal Orientation Upward or Downward

(Variations in all Finishes are inherent in this handmade product)

(2 x 60 Watt LED Bulb Maximum / Included)



LOTUS SCONCE - #107S

(White Powder Coat finish shown)

Material: Brass, Stainless Steel or Aluminum

Finishes Petals/Backplate: Satin Brass with Clear Coat, Antique Satin Brass with Clear Coat, Satin Stainless Steel; Black, White or Bronze Brown Powder Coat

PETALS Color Combinations with Satin Brass Finish Inside: Black Antique Outside/Brass Inside with Clear Coat, Light Antique Satin Brass Outside/ Brass Inside with Clear Coat, Dark Antique Satin Brass Outside/Brass Inside with Clear Coat

Size: 8" width x 15" height x 4" depth / Includes 4" universal mount plate Backplate: 6.5" wide x 5" ht. (5" to J-Box Center from bottom of Sconce Petal)

Can be Mounted with Petal Orientation Upward or Downward

(Variations in all Finishes are inherent in this handmade product)

(2 x 60 Watt LED Bulb Maximum / Included)



MOIRÉ SCONCE - #50S

Material: Brass, Stainless Steel or Aluminum

Finishes: Satin Brass with Clear Coat, Antique Satin Brass with Clear Coat, Satin Stainless Steel; Black, White or Bronze Brown Powder Coat

Size: 10" width at top x 26.5" length x 4" depth Includes 4" universal mount plate (4" to J-Box Center from top)

(1 x 60 Watt LED Bulb Maximum / Included)

(Variations in all Finishes are inherent in this handmade product)



MOIRÉ SCONCE - #50S

Material: Brass, Stainless Steel or Aluminum

Finishes: Satin Brass with Clear Coat, Antique Satin Brass with Clear Coat, Satin Stainless Steel; Black, White or Bronze Brown Powder Coat

Size: 10" width at top x 26.5" length x 4" depth Includes 4" universal mount plate (4" to J-Box Center from top)

(1 x 60 Watt LED Bulb Maximum / Included)

(Variations in all Finishes are inherent in this handmade product)

LIGHTING



ONIX SCONCE - #80S-C

(Black powder coat finish shown)

Material: Metal & Onix (Parchment color)

Finishes Body: Black, Bronze Brown or White Powder Coat, Polished or Satin Stainless Steel

C. Vertical Double Bracket Size: 3.5" front width x 4" depth x 18" ht. (4" projection) includes 4" universal plate (Additional Flat Backplate included – 4.25" width) (J-Box centered)

(Custom sizes quoted upon request)

(Variations in the Onix Stone Veining are inherent aspects of this natural material – Onix Stones are Backed by 1/8" Acrylic Resin Veneer)

(Stones are naturally cracked by nature and should not be interpreted as a defect)

(Color can be altered by installing either WARM 2700K or COOL 5000K LED Bulbs – Not included)

(Each piece is different)

Diffusers Are Included With This Sconce - Vertical or Horizontal

LIGHTING



ONIX SCONCE - #80S-C

(Black powder coat finish shown)

Material: Metal & Onix (Parchment color)

Finishes Body: Black, Bronze Brown or White Powder Coat, Polished or Satin Stainless Steel

C. Vertical Double Bracket Size: 3.5" front width x 4" depth x 18" ht. (4" projection) includes 4" universal plate (Additional Flat Backplate included – 4.25" width) (J-Box centered)

(Custom sizes quoted upon request)


(Variations in the Onix Stone Veining are inherent aspects of this natural material – Onix Stones are Backed by 1/8" Acrylic Resin Veneer)

(Stones are naturally cracked by nature and should not be interpreted as a defect)

(Color can be altered by installing either WARM 2700K or COOL 5000K LED Bulbs – Not included)

(Each piece is different)

Diffusers Are Included With This Sconce - Vertical or Horizontal



ONIX SCONCE - #80S-C

(Black powder coat finish shown)

Material: Metal & Onix (Parchment color)

Finishes Body: Black, Bronze Brown or White Powder Coat, Polished or Satin Stainless Steel

C. Vertical Double Bracket Size: 3.5" front width x 4" depth x 18" ht. (4" projection) includes 4" universal plate (Additional Flat Backplate included – 4.25" width) (J-Box centered)

(Custom sizes quoted upon request)

(Variations in the Onix Stone Veining are inherent aspects of this natural material – Onix Stones are Backed by 1/8" Acrylic Resin Veneer)

(Stones are naturally cracked by nature and should not be interpreted as a defect)

(Color can be altered by installing either WARM 2700K or COOL 5000K LED Bulbs – Not included)

(Each piece is different)

Diffusers Are Included With This Sconce - Vertical or Horizontal

O R E S T E S S U A R E Z

LIGHTING



ONIX SCONCE - #80S-C

(Black powder coat finish shown)

Material: Metal & Onix (Parchment color)

Finishes Body: Black, Bronze Brown or White Powder Coat, Polished or Satin Stainless Steel

C. Vertical Double Bracket Size: 3.5" front width x 4" depth x 18" ht. (4" projection) includes 4" universal plate (Additional Flat Backplate included – 4.25" width) (J-Box centered)

(Custom sizes quoted upon request)

(Variations in the Onix Stone Veining are inherent aspects of this natural material – Onix Stones are Backed by 1/8" Acrylic Resin Veneer)

(Stones are naturally cracked by nature and should not be interpreted as a defect)

(Color can be altered by installing either WARM 2700K or COOL 5000K LED Bulbs – Not included)

(Each piece is different)

Diffusers Are Included With This Sconce - Vertical or Horizontal

LIGHTING



ONIX SCONCE - #80S-C3 (3 Sided Stone Version - Indoor Use Only)

Material: Stainless Steel / 3 Sided Onix Stone (Parchment color)

Finishes Frame: Black or Bronze Brown Powder Coat, Polished or Satin Stainless Steel

(Custom sizes quoted upon request)

1. Vertical Double Bracket Size: 5" width stone x 4" depth x 21" ht.

2. Vertical Double Bracket Size: 5" width stone x 4" depth x 36" ht.

3. Vertical Double Bracket Size: 5" width stone x 4" depth x 42" or 48" ht.

(Variations in the Onix Stone Veining are inherent aspects of this natural material - Onix Stones are Backed by 1/8" Acrylic Resin Veneer)

(Stones are naturally cracked by nature and should not be interpreted as a defect)

(Color can be altered by installing either WARM 2700K or COOL 5000K LED Bulbs - Not included)

(Each piece is different)

***VERTICAL MOUNT ONLY**

(A15 or LED 60 Watt Bulbs Maximum - Not Included - 3-6 Bulbs Each Sconce

O R E S T E S S U A R E Z

LIGHTING



ONIX SCONCE - #80S-D

(Polished Stainless Steel finish shown)

Material: Metal & Onix (Parchment color)

Finishes Body: Black, Bronze Brown or White Powder Coat, Polished or Satin Stainless Steel

D. Vertical 4-Bracket Size: 4" backplate width / 5" front width x 4" depth x 18" ht. (4" projection) includes 4" universal plate (J-Box centered)

(Custom sizes quoted upon request)

(Variations in the Onix Stone Veining are inherent aspects of this natural material – Onix Stones are Backed by 1/8" Acrylic Resin Veneer)

(Stones are naturally cracked by nature and should not be interpreted as a defect)


(Color can be altered by installing either WARM 2700K or COOL 5000K LED Bulbs – Not included)

(Each piece is different)

Diffusers Are Included With This Sconce - Vertical or Horizontal

O R E S T E S S U A R E Z

LIGHTING



ONIX SCONCE - #80S-B

(Satin stainless steel finish shown)

Material: Metal & Onix (Parchment color)

Finishes Body: Black, Bronze Brown or White Powder Coat, Polished or Satin Stainless Steel

B. Horizontal Size: 16" width x 4" depth x 8" ht. (4" projection) includes 4" universal plate (J-Box centered)

(Custom sizes quoted upon request)

(Variations in the Onix Stone Veining are inherent aspects of this natural material – Onix Stones are Backed by 1/8" Acrylic Resin Veneer)

(Stones are naturally cracked by nature and should not be interpreted as a defect)

(Color can be altered by installing either WARM 2700K or COOL 5000K LED Bulbs – Not included)

(Each piece is different)

Diffusers Are Included With This Sconce - Vertical or Horizontal

LIGHTING



ONIX SCONCE - #80S-A

(Black powder coat finish shown)

Material: Metal & Onix (Parchment color)

Finishes Body: Black, Bronze Brown or White Powder Coat, Polished or Satin Stainless Steel

A. Vertical Single Bracket Size: 6.5" front width x 4" depth x 14" ht. (4" projection) includes 4" universal plate (J-Box centered)

(Custom sizes quoted upon request)

(Variations in the Onix Stone Veining are inherent aspects of this natural material – Onix Stones are Backed by 1/8" Acrylic Resin Veneer)

(Stones are naturally cracked by nature and should not be interpreted as a defect)

(Color can be altered by installing either WARM 2700K or COOL 5000K LED Bulbs – Not included)

(Each piece is different)

Diffusers Are Included With This Sconce - Vertical or Horizontal

LIGHTING



SKALA SCONCE - #78S

(Satin Brass finish shown)


Material: Aluminum, Brass or Stainless Steel

Finishes: Satin Brass with Clear Coat, Antique Satin Brass with Clear Coat, Satin Stainless Steel, Black, Bronze Brown or White Powder Coat

Size: 4" width x 22" ht. x 4" depth (4" projection) Includes 4" universal mount plate (9" to J-Box Center from top)

Optional finishes quoted upon request

LIGHTING



SKALA SCONCE - #78S

(Satin Stainless Steel finish shown)

Material: Aluminum, Brass or Stainless Steel


Finishes: Satin Brass with Clear Coat, Antique Satin Brass with Clear Coat, Satin Stainless Steel, Black, Bronze Brown or White Powder Coat

Size: 4" width x 22" ht. x 4" depth (4" projection) Includes 4" universal mount plate (9" to J-Box Center from top)

Optional finishes quoted upon request

O R E S T E S S U A R E Z

LIGHTING



SKALA SCONCE - #78S

(White Powder Coat finish shown)

Material: Aluminum, Brass or Stainless Steel

Finishes: Satin Brass with Clear Coat, Antique Satin Brass with Clear Coat, Satin Stainless Steel, Black, Bronze Brown or White Powder Coat

Size: 4" width x 22" ht. x 4" depth (4" projection) Includes 4" universal mount plate (9" to J-Box Center from top)

Optional finishes quoted upon request

LIGHTING



SKALA SCONCE - #78S

(Antique Satin Brass with Clear Coat finish shown)

Material: Aluminum, Brass or Stainless Steel

Finishes: Satin Brass with Clear Coat, Antique Satin Brass with Clear Coat, Satin Stainless Steel, Black, Bronze Brown or White Powder Coat

Size: 4" width x 22" ht. x 4" depth (4" projection) Includes 4" universal mount plate (9" to J-Box Center from top)

Optional finishes quoted upon request

LIGHTING



SKALA SCONCE WITH SHADE - #78S

(Satin Brass / White Silk shade shown)

Material: Aluminum, Brass or Stainless Steel


Finishes: Satin Brass with Clear Coat, Antique Satin Brass with Clear Coat, Satin Stainless Steel, Black, Bronze Brown or White Powder Coat

Shade size: 12" width x 7" ht. x 4" depth

Base size with shade: 4" width x 28" length x 4" depth (4" projection). Includes 4" universal mount plate (7" to J-Box Center from top of shade)

Translucent - Lining standard on all shades **Shade Materials:** White or Natural Silk Pongee, White Linen, Black Silk Pongee

(2 x 60 Watt Candelabra Incandescent or LED Bulbs Maximum) (1 bulb illuminates shade and 1 bulb illuminates frame interior)



STAGE SCONCE - #64S-B

Material: Aluminum Frame with 1 or 2 Filament 30 Watt Light Bulbs

Finishes: Black or Bronze Brown Powder Coat

Size Double Bulb Version

8" width x 14" ht x 3.5" depth (3.5" projection) Includes 4" universal mount plate (J-Box Centered) (2 x 30 Watt Filament Bulbs Included) Mounted Horizontally or Vertically

Size Single Bulb Version

8" width x 14" ht x 3.5" depth (3.5" projection) Includes 4" universal mount plate (J-Box 3" to Center from Bottom or Top Bulb Side Edge depending on Mount Orientation) (1 x 30 Watt Filament Bulb Included)

Single Bulb Version can be Mounted with bulb orientation Upward or Downward

LIGHTING



STAGE SCONCE - #64S-B

Material: Aluminum Frame with 1 or 2 Filament 30 Watt Light Bulbs

Finishes: Black or Bronze Brown Powder Coat

Size Double Bulb Version


8" width x 14" ht x 3.5" depth (3.5" projection) Includes 4" universal mount plate (J-Box Centered) (2 x 30 Watt Filament Bulbs Included) Mounted Horizontally or Vertically

Size Single Bulb Version

8" width x 14" ht x 3.5" depth (3.5" projection) Includes 4" universal mount plate (J-Box 3" to Center from Bottom or Top Bulb Side Edge depending on Mount Orientation) (1 x 30 Watt Filament Bulb Included)

Single Bulb Version can be Mounted with bulb orientation Upward or Downward

LIGHTING



STAGE SCONCE - #64S-A

Material: Aluminum Frame with 1 or 2 Filament 30 Watt Light Bulbs

Finishes: Black or Bronze Brown Powder Coat

Size Double Bulb Version

8" width x 14" ht x 3.5" depth (3.5" projection) Includes 4" universal mount plate (J-Box Centered) (2 x 30 Watt Filament Bulbs Included) Mounted Horizontally or Vertically

Size Single Bulb Version

8" width x 14" ht x 3.5" depth (3.5" projection) Includes 4" universal mount plate (J-Box 3" to Center from Bottom or Top Bulb Side Edge depending on Mount Orientation) (1 x 30 Watt Filament Bulb Included)

Single Bulb Version can be Mounted with bulb orientation Upward or Downward



STAGE SCONCE - #64S-C (LED TUBE BULB)

Material: Aluminum Frame with 5 Watt LED Cylinder Tube Bulb

Finishes: Black or Bronze Brown Powder Coat

LED Cylinder Tube Bulb Version Size: 8" width x 18" ht x 3.5" depth (3.5" projection) Includes 4" universal mount plate (J-Box Center 2.5" from Bulb Socket Side Backplate Edge)

Dimmable with Client's LED Dimming System or Wall Switch

(1 x 5 Watt LED Cylinder Tube Bulb Included - 2700k)

Mounted with Bulb Orientation Upward or Downward